

English Language Arts Bookmarks

Standards Reference to Support Planning and Instruction






Tim A. Hire, County Superintendent of Schools



English Language Arts Bookmarks

Standards Reference to Support Planning and Instruction





Tim A. Hire, County Superintendent of Schools

Read closely to determine what the text says explicitly and to make logical inferences from it; cite specific textual evidence when writing or speaking to support conclusions drawn from the text.

RL.8.1

Cite the textual evidence that most strongly supports an analysis of what the text says explicitly as well as inferences drawn from the text.

Essential Skills and Concepts:

- Analyze the text
- Identify explicit textual evidence
- Cite evidence
- Draw inferences
- Support inference using several pieces from the text
- Provide varying degrees of support (evidence)

Question Stems and Prompts:

- ✓ What textual evidence did you identify to support your analysis of the text? Cite several examples.
- ✓ What inferences can you draw from your analysis of the text?
- ✓ Show me in the text what makes you think that .
- ✓ In your opinion, what textual evidence most strongly supports your analysis? Why do you think that?

Academic Vocabulary Spanish Cognates

•	cite	citar
•	analyze	analizar
•	explicit	explícito
•	textual evidence	
•	inference	inferencia
•	conclude	concluir

Anchor Standard

Read closely to determine what the text says explicitly and to make logical inferences from it; cite specific textual evidence when writing or speaking to support conclusions drawn from the text.

RL.8.1

Cite the textual evidence that most strongly supports an analysis of what the text says explicitly as well as inferences drawn from the text.

Essential Skills and Concepts:

- Analyze the text
- Identify explicit textual evidence
- Cite evidence
- Draw inferences
- § Support inference using several pieces from the text
- Provide varying degrees of support (evidence)

Question Stems and Prompts:

- ✓ What textual evidence did you identify to support your analysis of the text? Cite several examples.
- ✓ What inferences can you draw from your analysis of the text?
- ✓ Show me in the text what makes you think that .
- ✓ In your opinion, what textual evidence most strongly supports your analysis? Why do you think that?

Academic Vocabulary Spanish Cognates

•	cıte	citar
•	analyze	analizar
•	explicit	explícito
•	textual evidence	
•	inference	inferencia







Determine central ideas or themes of a text and analyze their development; summarize the key supporting details and ideas.

RL.8.2

Determine a theme or central idea of a text and analyze its development over the course of the text, including its relationship to the characters, setting, and plot; provide an objective summary of the text.

Essential Skills and Concepts:

- □ Determine theme or central idea
- Analyze theme/central idea development
- Make inferences
- ☐ Formulate an objective summary of the text
- Understand theme /character relationships
- Understand theme/setting
- Understand theme/plot

Question Stems and Prompts:

- ✓ What is the theme or central idea?
- ✓ Cite evidence from the text to support your determination of the theme/central idea.
- ✓ An example of how the theme develops/recurs in the text is
- ✓ How can you objectively summarize the text?
- ✓ How does the development of character, setting, and/ or plot contribute to the central theme or idea?

Academic Vocabulary

cite evidence

Spanish Cognates determine determinar theme tema central idea idea central analyze analizar objective objectivo summarize resumir

Anchor Standard

Determine central ideas or themes of a text and analyze their development; summarize the key supporting details and ideas.

RL.8.2

Determine a theme or central idea of a text and analyze its development over the course of the text, including its relationship to the characters, setting, and plot; provide an objective summary of the text.

Essential Skills and Concepts:

- □ Determine theme or central idea
- ☐ Analyze theme/central idea development
- Make inferences
- ☐ Formulate an objective summary of the text
- □ Understand theme /character relationships
- □ Understand theme/setting
- Understand theme/plot

Question Stems and Prompts:

- ✓ What is the theme or central idea?
- ✓ Cite evidence from the text to support your determination of the theme/central idea.
- ✓ An example of how the theme develops/recurs in the text is
- How can you objectively summarize the text?
- How does the development of character, setting, and/ or plot contribute to the central theme or idea?

Academic Vocabulary

demic Vocabulary		Spanish Cognates
•	determine	determinar
•	theme	tema
•	central idea	idea central
•	analyze	analizar
•	objective	objectivo
•	summarize	resumir

cite evidence



Analyze how and why individuals, events, and ideas develop and interact over the course of a text.

RL.8.3

Analyze how particular lines of dialogue or incidents in a story or drama propel the action, reveal aspects of a character, or provoke a decision.

Essential Skills and Concepts:

- ☐ Understand causal relationship of dialogue and/or events on plot development
- ☐ Identify character traits or aspects

Question Stems and Prompts:

- ✓ What statement(s) or action(s) lead to a shift in advancement in the events of the story?
- ✓ What is revealed about the character by events or dialogue?
- ✓ Why would the character act this way?
- ✓ What decision is provoked by _____incident?

Academic Vocabulary Spanish Cognates

		•	1
•	dialogue		diálogo
•	incident		incidente
•	propel		propulsar
•	aspect		aspecto
•	reveal		revelar
•	provoke		provocar

Anchor Standard

Analyze how and why individuals, events, and ideas develop and interact over the course of a text.

RL.8.3

Analyze how particular lines of dialogue or incidents in a story or drama propel the action, reveal aspects of a character, or provoke a decision.

Essential Skills and Concepts:

- ☐ Understand causal relationship of dialogue and/or events on plot development
- ☐ Identify character traits or aspects

Question Stems and Prompts:

- ✓ What statement(s) or action(s) lead to a shift in advancement in the events of the story?
- ✓ What is revealed about the character by events or dialogue?
- ✓ Why would the character act this way?
- ✓ What decision is provoked by _____incident?

Academic Vocabulary Spanish Cognates

•	dialogue	diálogo
•	incident	incidente
•	propel	propulsar
•	aspect	aspecto
•	reveal	revelar
•	provoke	provocar









Interpret words and phrases as they are used in a text, including determining technical, connotative, and figurative meanings, and analyze how specific word choices shape meaning or tone.

RL.8.4

Determine the meaning of words and phrases as they are used in a text, including figurative and connotative meanings; analyze the impact of specific word choices on meaning and tone, including analogies or allusions to other texts. (See grade 8 Language standards 4-6 for additional expectations.) CA

Essential Skills and Concepts:

- □ Understand connotations
- Understand figurative language (simile, metaphor, analogy, hyperbole, personification, idioms, onomatopoeia)
- Understand how word choice impacts meaning
- Understand how word choice impacts tone
- Identify and understand the use of analogies and allusion

Ouestion Stems and Prompts:

- ✓ What does the word/phrase _____ mean in this
- ✓ How does the author's use of figurative language impact the meaning of the text?
- ✓ The word/phrase is an example of_____
- ✓ Without changing the meaning of the sentence, what word can best be used to replace the underlined part?
- How does the author's use of repetition of sounds impact the tone of the text?
- According to this passage, an_____ is like a ____because both_____.

- ✓ What does _____ allude to?

Academic Vocabulary Spanish Cognates

- figurative meaning
- connotative meaning
- analyze analizar specific específico impact impacto tone tono
- word choice

Anchor Standard

Interpret words and phrases as they are used in a text, including determining technical, connotative, and figurative meanings, and analyze how specific word choices shape meaning or tone.

RL.8.4

Determine the meaning of words and phrases as they are used in a text, including figurative and connotative meanings; analyze the impact of specific word choices on meaning and tone, including analogies or allusions to other texts. (See grade 8 Language standards 4-6 for additional expectations.) CA

Essential Skills and Concepts:

- □ Understand connotations
- □ Understand figurative language (simile, metaphor, analogy, hyperbole, personification, idioms, onomatopoeia)
- Understand how word choice impacts meaning
- Understand how word choice impacts tone
- Identify and understand the use of analogies and allusion

Ouestion Stems and Prompts:

- ✓ What does the word/phrase _____ mean in this
- ✓ How does the author's use of figurative language impact the meaning of the text?
- ✓ The word/phrase is an example of .
- ✓ Without changing the meaning of the sentence, what word can best be used to replace the underlined part?
- How does the author's use of repetition of sounds impact the tone of the text?

✓	According to this passage, an	is like a
	because both	

- ✓ What does _____ allude to?

Academic Vocabulary

Spanish Cognates

- figurative meaning
- connotative meaning
- analyze analizar specific específico impact impacto tone tono
- word choice







Analyze the structure of texts, including how specific sentences, paragraphs, and larger portions of the text (e.g., a section, chapter, scene, or stanza) relate to each other and the whole.

RL.8.5

Compare and contrast the structure of two or more texts and analyze how the differing structure of each texts contributes to its meaning and style.

Essential Skills and Concepts:

- □ Understand text structures and their forms
- ☐ Understand and analyze how text structure contributes to the meaning of a text
- ☐ Compare and contrast structures of text

Question Stems and Prompts:

- ✓ What is the structure of each text?
- ✓ How are the structures similar/different?
- ✓ What is the meaning of each text?
- ✓ How does the structure of the text contribute to its meaning?

Spanish Cognates

✓ How would the meaning of the text have been different if it were written as a _____?

Academic Vocabulary

differ

analyze analizar text structure estructura del texto contribute comparar contrast contrastar

Anchor Standard

Analyze the structure of texts, including how specific sentences, paragraphs, and larger portions of the text (e.g., a section, chapter, scene, or stanza) relate to each other and the whole.

RL.8.5

Compare and contrast the structure of two or more texts and analyze how the differing structure of each texts contributes to its meaning and style.

Essential Skills and Concepts:

- □ Understand text structures and their forms
- ☐ Understand and analyze how text structure contributes to the meaning of a text
- ☐ Compare and contrast structures of text

Question Stems and Prompts:

- ✓ What is the structure of each text?
- ✓ How are the structures similar/different?
- ✓ What is the meaning of each text?
- ✓ How does the structure of the text contribute to its meaning?
- ✓ How would the meaning of the text have been different if it were written as a _____?

Academic Vocabulary

Spanish Cognates

•	analyze	analizar
•	text structure	estructura del texto
•	contribute	contribuir
•	compare	comparar
•	contrast	contrastar

differ







Assess how point of view or purpose shapes the content and style of a text.

RL.8.6

Analyze how differences in the points of view of the characters and the audience or reader (e.g., created through the use of dramatic irony) create such effects as suspense or humor.

Essential Skills and Concepts:

- □ Explain and identify various points of view of characters
- Understand and explain the development of the narrator's point of view
- □ Contrast the points of view of the character(s) and the audience/reader
- Determine the effect of differing points of view
- Recognize and understand text devices (eg. irony)
- Recognize and understand text effects (eg. suspense, humor)

Ouestion Stems and Prompts:

- ✓ What are the characters' points of view?
- ✓ Which words from the ____ show that it is written person?
- How does the author's word choice help to develop the narrator/speaker's point of view?
- ✓ Does the character's point of view differ from that of the audience? If so what effect is created?

Academic Vocabulary Spanish Cognates

•	author	autor(a)
•	point of view	punto de vista
•	develop	
•	narrator	narrador(a)
•	omniscient	omnisciente
•	subjective	subjetivo
•	objective	objectivo
•	point of view	punto de vista
•	dramatic	dramático
•	effect	efecto
•	suspense	suspenso

Anchor Standard

Assess how point of view or purpose shapes the content and style of a text.

RL.8.6

Analyze how differences in the points of view of the characters and the audience or reader (e.g., created through the use of dramatic irony) create such effects as suspense or humor.

Essential Skills and Concepts:

- ☐ Explain and identify various points of view of characters
- □ Understand and explain the development of the narrator's point of view
- □ Contrast the points of view of the character(s) and the audience/reader
- □ Determine the effect of differing points of view
- Recognize and understand text devices (eg. irony)
- Recognize and understand text effects (eg. suspense, humor)

Ouestion Stems and Prompts:

- ✓ What are the characters' points of view?
- ✓ Which words from the show that it is written person?
- How does the author's word choice help to develop the narrator/ speaker's point of view?
- Does the character's point of view differ from that of the audience? If so what effect is created?

Academic Vocabulary Spanish Cognates

•	author	autor(a)
•	point of view	punto de vista
•	develop	
•	narrator	narrador(a)
•	omniscient	omnisciente
•	subjective	subjetivo
•	objective	objectivo
•	point of view	punto de vista
•	dramatic	dramático
•	effect	efecto
•	suspense	suspenso







Integrate and evaluate content presented in diverse formats and media, including visually and quantitatively, as well as in words.

RL.8.7

Analyze the extent to which a filmed or live production of a story or drama stays faithful to or departs from the text or script, evaluating the choices made by the director or actors.

Essential Skills and Concepts:

- ☐ Compare & contrast a production of a drama or story with the text or script
- ☐ Determine and evaluate the effect of variance from the text or script

Question Stems and Prompts:

- ✓ How does the production differ from the text or script?
- ✓ Why do you think the director chose to depart/stay faithful to the text or script?
- ✓ Do you agree with the director's choice why or why not?
- ✓ Evaluate the effectiveness of the media techniques used to portray the work.
- ✓ Select an event from the book and compare it to a scene from the production. How are they different and why?
- ✓ What senses were most stimulated by the production?
- ✓ What medium most impacts your understanding of the selected work?
- ✓ How does reading a story compare to the audio or video version?

Academic Vocabulary Spanish Cognates

•	analyze	analizar
•	production	producción
•	depart	
•	faithful	fiel
•	evaluate	evaluar
•	extent	
•	director	director
•	production	producción
•	event	
•	senses	sentidos
•	medium	
•	techniques	técnicas
•	portray	

Standard RL.8.8 is not applicable to eighth grade

Anchor Standard

Integrate and evaluate content presented in diverse formats and media, including visually and quantitatively, as well as in words.

RL.8.7

Analyze the extent to which a filmed or live production of a story or drama stays faithful to or departs from the text or script, evaluating the choices made by the director or actors.

Essential Skills and Concepts:

- □ Compare & contrast a production of a drama or story with the text or script
- □ Determine and evaluate the effect of variance from the text or script

Question Stems and Prompts:


- ✓ How does the production differ from the text or script?
- ✓ Why do you think the director chose to depart/stay faithful to the text or script?
- ✓ Do you agree with the director's choice why or why not?
- ✓ Evaluate the effectiveness of the media techniques used to portray the work.
- ✓ Select an event from the book and compare it to a scene from the production. How are they different and why?
- ✓ What senses were most stimulated by the production?
- ✓ What medium most impacts your understanding of the selected work?
- ✓ How does reading a story compare to the audio or video version?

Academic Vocabulary Spanish Cognates

•	analyze	analızar
•	production	producción
•	depart	
•	faithful	fiel
•	evaluate	evaluar
•	extent	
•	director	director
•	production	producción
•	event	
•	senses	sentidos
•	medium	
•	techniques	técnicas
•	portray	

Standard RL.8.8 is not applicable to eighth grade









Analyze how two or more texts address similar themes or topics in order to build knowledge or to compare the approaches the authors take.

RL.8.9

Analyze how a modern work of fiction draws on themes, patterns of events, or character types from myths, traditional stories, or religious works such as the Bible, including describing how the material is rendered new.

Essential Skills and Concepts:

- ☐ Identify themes, pattern of events & character types in literature
- Compare modern fictional elements with traditional pieces
- ☐ Identify how similar elements are modernized

Question Stems and Prompts:

deviate

- ✓ What are the theme patterns of events and or character types of the texts?
- ✓ How do the elements in the modern texts compare with traditional works?
- ✓ What changes are made to the ______, to modernize it?

Academic Vocabulary: Spanish Cognates

•	analyze	analizar
•	theme	tema
•	myth	mito
•	traditional	tradicional
•	render	
•	modern	moderno
•	religious	religioso
•	elements	elementos

Anchor Standard

Analyze how two or more texts address similar themes or topics in order to build knowledge or to compare the approaches the authors take.

RL.8.9

Analyze how a modern work of fiction draws on themes, patterns of events, or character types from myths, traditional stories, or religious works such as the Bible, including describing how the material is rendered new.

Essential Skills and Concepts:

- ☐ Identify themes, pattern of events & character types in literature
- ☐ Compare modern fictional elements with traditional pieces
- ☐ Identify how similar elements are modernized

Question Stems and Prompts:

- ✓ What are the theme patterns of events and or character types of the texts?
- ✓ How do the elements in the modern texts compare with traditional works?
- ✓ What changes are made to the ______, to modernize it?

Academic Vocabulary: Spanish Cognates

•	analyze	analizar
•	theme	tema
•	myth	mito
•	traditional	tradicional
•	render	
•	modern	moderno
•	religious	religioso
•	elements	elementos







deviate



Read and comprehend complex literary and informational texts independently and proficiently.

RL.8.10

By the end of the year, read and comprehend literature, including stories, dramas, and poems, at the high end of grades 6-8 text complexity band independently and proficiently.

Essential Skills and Concepts:

- □ Read various forms of literature fluently
- ☐ Demonstrate comprehension of various forms of literary text
- □ Read independently and comprehend complex texts
- ☐ Make an effort to independently read texts of increasing complexity
- □ Monitor comprehension

Question Stems and Prompts:

- ✓ What have you read independently lately?
- ✓ What genres have you recently read?
- ✓ What genre did you enjoy the most?
- ✓ Have you read multiple books by the same author?
- ✓ Who is your favorite author?
- ✓ Do you think you are ready to read a more complex text or different type of literature?
- ✓ What made this text or reading complex?
- ✓ Briefly summarize the plot and theme of the text.

Academic Vocabulary • text complexity Spanish Cognates

	tone complemely	
•	independent	independiente
•	proficient	
•	comprehend	comprender
•	genre	género
•	fiction	ficción
•	nonfiction	no-ficción

Anchor Standard

Read and comprehend complex literary and informational texts independently and proficiently.

RL.8.10

By the end of the year, read and comprehend literature, including stories, dramas, and poems, at the high end of grades 6-8 text complexity band independently and proficiently.

Essential Skills and Concepts:

- ☐ Read various forms of literature fluently
- ☐ Demonstrate comprehension of various forms of literary text
- □ Read independently and comprehend complex texts
- ☐ Make an effort to independently read texts of increasing complexity
- □ Monitor comprehension

Question Stems and Prompts:

- ✓ What have you read independently lately?
- ✓ What genres have you recently read?
- ✓ What genre did you enjoy the most?
- ✓ Have you read multiple books by the same author?
- ✓ Who is your favorite author?
- ✓ Do you think you are ready to read a more complex text or different type of literature?
- ✓ What made this text or reading complex?
- Briefly summarize the plot and theme of the text.

Academic Vocabulary • text complexity • independent independiente

proficient
comprehend comprender
genre género
fiction ficción
nonfiction no-ficción











http://commoncore.tcoe.org/licensing

Read closely to determine what the text says explicitly and to make logical inferences from it; cite specific textual evidence when writing or speaking to support conclusions drawn from the text.

RI.8.1

Cite the textual evidence that most strongly supports an analysis of what the text says explicitly as well as inferences drawn from the text.

Essential Skills and Concepts:

- ☐ Identify what is explicitly stated in text
- ☐ Identify inference that can be drawn from the text
- □ Analyze a text
- □ Provide support for analysis of text
- ☐ Identify hierarchy of evidence to support analysis

Question Stems and Prompts:

- ✓ What evidence is most supportive of your analysis?
- ✓ What is your analysis of the text?
- ✓ What evidence leads you to this conclusion?
- ✓ Use evidence to justify.
- ✓ Show me in the text what makes you think that
- ✓ What inferences can you make? What evidence can you provide to support your inferences?
- ✓ In your opinion, what are the strongest
 ________(arguments or evidence) that supports
 _______(the author's claims or your analysis)? Why do you think that?

Academic Vocabulary Spanish Cognates

•	textual evidence	
•	analysis	análisis
•	explicit	explícito
•	inference	inferencia
•	cite	citar

Anchor Standard

Read closely to determine what the text says explicitly and to make logical inferences from it; cite specific textual evidence when writing or speaking to support conclusions drawn from the text.

RI.8.1

Cite the textual evidence that most strongly supports an analysis of what the text says explicitly as well as inferences drawn from the text.

Essential Skills and Concepts:

- ☐ Identify what is explicitly stated in text
- ☐ Identify inference that can be drawn from the text
- □ Analyze a text
- □ Provide support for analysis of text
- ☐ Identify hierarchy of evidence to support analysis

Question Stems and Prompts:

- ✓ What evidence is most supportive of your analysis?
- ✓ What is your analysis of the text?
- ✓ What evidence leads you to this conclusion?
- ✓ Use evidence to justify.
- ✓ Show me in the text what makes you think that
- ✓ What inferences can you make? What evidence can you provide to support your inferences?

Academic Vocabulary Spanish Cognates

•	textual evidence	
•	analysis	análisis
•	explicit	explícito
•	inference	inferencia
•	cite	citar









Determine central ideas or themes of a text and analyze their development; summarize the key supporting details and ideas.

RI.8.2

Determine a central idea of a text and analyze its development over the course of the text, including its relationship to supporting ideas; provide an objective summary of the text.

Essential Skills and Concepts:

- □ Determine the central idea
- ☐ Analyze development of idea in text
- ☐ Analyze the role of supporting ideas to the central idea
- □ Provide an objective summary

Question Stems and Prompts:

summary

- ✓ What is the central idea?
- ✓ How is the central idea developed?
- ✓ What supporting ideas are included in the text?
- ✓ Provide an objective summary of the text.
- ✓ What makes your summary objective?
- ✓ What is your analysis of the text?
- ✓ How is the central idea conveyed throughout the text?

resumen

Anchor Standard

Determine central ideas or themes of a text and analyze their development; summarize the key supporting details and ideas.

RI.8.2

Determine a central idea of a text and analyze its development over the course of the text, including its relationship to supporting ideas; provide an objective summary of the text.

Essential Skills and Concepts:

- □ Determine the central idea
- ☐ Analyze development of idea in text
- ☐ Analyze the role of supporting ideas to the central idea
- Provide an objective summary

Question Stems and Prompts:

- ✓ What is the central idea?
- ✓ How is the central idea developed?
- ✓ What supporting ideas are included in the text?
- ✓ Provide an objective summary of the text.
- ✓ What makes your summary objective?
- ✓ What is your analysis of the text?
- ✓ How is the central idea conveyed throughout the text?

Academic Vocabulary		Spanish Cognates		
•	central idea	idea central		
•	analyze	analizar		
•	development			
•	relationship	relación		
•	supporting			
•	summary	resumen		









Analyze how and why individuals, events, and ideas develop and interact over the course of a text.

RI.8.3

Analyze how a text makes connections among and distinctions between individuals, ideas, or events (e.g., through comparisons, analogies, or categories).

Essential Skills and Concepts:

- Analyze connections made amongst individuals, ideas, events
- Analyze distinctions between individuals, ideas
- Recognize & interpret comparisons and analogies

Question Stems and Prompts:

- What connections can you make among the text's individuals, ideas, or events? How might you compare or categorize the connections?
- ✓ What distinctions can you make between the text's individuals, ideas, or events? How might you compare or categorize the distinctions?
- What analogy best illustrates the connections/distinctions found in the text?

Academic Vocabulary

demic Vocabulary	Spanish Cognates
 analyze 	analizar
connection	conexión
 distinction 	distinción
 comparison 	comparación
 analogy 	analogía
category	categoría

Anchor Standard

Analyze how and why individuals, events, and ideas develop and interact over the course of a text.

RI.8.3

Analyze how a text makes connections among and distinctions between individuals, ideas, or events (e.g., through comparisons, analogies, or categories).

Essential Skills and Concepts:

- ☐ Analyze connections made amongst individuals, ideas, events
- Analyze distinctions between individuals, ideas
- Recognize & interpret comparisons and analogies

Question Stems and Prompts:

- ✓ What connections can you make among the text's individuals, ideas, or events? How might you compare or categorize the connections?
- ✓ What distinctions can you make between the text's individuals, ideas, or events? How might you compare or categorize the distinctions?
- What analogy best illustrates the connections/distinctions found in the text?

Academic Vocabulary analyze

connection

Spanish Cognates analizar conexión

distinction distinción comparison comparación

analogy analogía category categoría







Interpret words and phrases as they are used in a text, including determining technical, connotative, and figurative meanings, and analyze how specific word choices shape meaning or tone.

RI.8.4

Determine the meaning of words and phrases as they are used in a text, including figurative, connotative, and technical meanings; analyze the impact of specific word choices on meaning and tone, including analogies or allusions to other texts. (See grade 8 Language standard 4-6 for additional expectations.) CA

Essential Skills and Concepts:

- □ Understand connotations
- ☐ Understand figurative language (simile, metaphor, analogy, hyperbole, personification, idioms, onomatopoeia)
- □ Understand how word choice impacts meaning
- □ Understand how word choice impacts tone
- ☐ Identify and understand the use of analogies and allusion

Question Stems and Prompts:

✓	What does the v	vord/phrase		r	nean in thi	S
	selection?	_				
/	TC1 : 1/1		4	C		

- ✓ This word/phrase is an example of_____
- ✓ Without changing the meaning of the sentence, what word can best be used to replace the underlined part?
- ✓ How does the author's use of repetition of sounds impact the tone of the text?
- ✓ According to this passage, an_____ is like a _____ because both_____.
- ✓ The author uses connotation to_____.
 ✓ What is the meaning of the analogy_____.
- ✓ What does allude to?

Academic Vocabulary Spanish Cognates

uuc	iiiic vocabaiai y	Spanish Cognaces
•	figurative	figurado/figurativo
•	connotative	
•	technical	técnico
•	specific	específico
•	tone	tono
•	analogy	analogía
•	allusion	

Anchor Standard

Interpret words and phrases as they are used in a text, including determining technical, connotative, and figurative meanings, and analyze how specific word choices shape meaning or tone.

RI.8.4

Determine the meaning of words and phrases as they are used in a text, including figurative, connotative, and technical meanings; analyze the impact of specific word choices on meaning and tone, including analogies or allusions to other texts. (See grade 8 Language standard 4-6 for additional expectations.) CA

Essential Skills and Concepts:

- □ Understand connotations
- ☐ Understand figurative language (simile, metaphor, analogy, hyperbole, personification, idioms, onomatopoeia)
- □ Understand how word choice impacts meaning
- ☐ Understand how word choice impacts tone
- ☐ Identify and understand the use of analogies and allusion

Question Stems and Prompts:

✓	What does the word/phrase	mean in this
	selection?	

- ✓ This word/phrase is an example of
- ✓ Without changing the meaning of the sentence, what word can best be used to replace the underlined part?
- ✓ How does the author's use of repetition of sounds impact the tone of the text?

✓	According to this passage, an	is like a
	because both	

- ✓ The author uses connotation to _____.
- ✓ What is the meaning of the analogy ______
- ✓ What does allude to?

Academic Vocabulary Spanish Cognates

	- · · · · · · · · · · · · · · · · · · ·	
•	figurative	figurado/figurativo
•	connotative	
•	technical	técnico
•	specific	específico

- tone tono
- analogy analogía
- allusion
- selection selección



selection



6th edition, 2/2019

selección





Analyze the structure of texts, including how specific sentences, paragraphs, and larger portions of the text (e.g., a section, chapter, scene, or stanza) relate to each other and the whole.

RI.8.5

Analyze in detail the structure of a specific paragraph in a text, including the role of particular sentences in developing and refining a key concept.

a. Analyze the use of text features (e.g., graphics, headers, captions) in consumer materials. CA

Essential Skills and Concepts:

- □ Understand and analyze text structure
- □ Understand and analyze paragraph structure
- ☐ Understand types of sentences (topic, detail, evidence, conclusion)
- □ Identify the key concept
- □ Use text features
- ☐ Understand structure & utility of consumer documents

Question Stems and Prompts:

- ✓ What is the structure of the text?
- ✓ How is this paragraph organized?
- ✓ What is the key concept?
- ✓ How was the key concept developed?
- ✓ Which sentence(s) specifically develop the concept?
- ✓ Is this information also included in the text or solely found in the _____ (text feature)?
- ✓ Identify the text features. What information do the text features provide?

Academic Vocabulary Spanish Cognates

	•		
•	analyze	analizar	
•	detail	detalle	
•	structure	estructura	
•	specific	específico	
•	text	texto	
•	role		
•	develop		
•	refine		
•	concept	concepto	
•	text feature		
•	graphic	grafico	
•	header		
•	caption		
•	header		
•	consumer	consumidor	

Anchor Standard

Analyze the structure of texts, including how specific sentences, paragraphs, and larger portions of the text (e.g., a section, chapter, scene, or stanza) relate to each other and the whole.

RI.8.5

Analyze in detail the structure of a specific paragraph in a text, including the role of particular sentences in developing and refining a key concept.

a. Analyze the use of text features (e.g., graphics, headers, captions) in consumer materials. CA

Essential Skills and Concepts:

- □ Understand and analyze text structure
- □ Understand and analyze paragraph structure
- ☐ Understand types of sentences (topic, detail, evidence, conclusion)
- □ Identify the key concept
- □ Use text features
- ☐ Understand structure & utility of consumer documents


Question Stems and Prompts:

- ✓ What is the structure of the text?
- ✓ How is this paragraph organized?
- ✓ What is the key concept?
- ✓ How was the key concept developed?
- ✓ Which sentence(s) specifically develop the concept?
- ✓ Is this information also included in the text or solely found in the _____ (text feature)?
- ✓ Identify the text features. What information do the text features provide?

Academic Vocabulary Spanish Cognates

•	analyze	analizar
•	detail	detalle
•	structure	estructura
•	specific	específico
•	text	texto
•	role	
•	develop	
•	refine	
•	concept	concepto
•	text feature	
•	graphic	grafico
•	header	
•	caption	
•	header	
•	consumer	consumidor









Assess how point of view or purpose shapes the content and style of text.

RI.8.6

Determine an author's point of view or purpose in a text and analyze how the author acknowledges and responds to conflicting evidence or viewpoints.

Essential Skills and Concepts:

- □ Understand and identify point of view
- □ Understand and identify purpose
- ☐ Identify conflicting viewpoints in text
- ☐ Analyze how an author addresses conflicting evidence or viewpoints

Question Stems and Prompts:

- ✓ What is the author's point of view/purpose in this text? How do you know?
- ✓ What conflicting viewpoints does the text explore?
- ✓ How does the author treat or respond to conflicting evidence?
- ✓ Is the author effective in his examination of conflicting evidence?

Academic Vocabulary	Spanish Cognates
 point of view 	punto de vista
purpose	propósito
analyze	analizar
 acknowledge 	
 respond 	responder
 conflicting 	_
 evidence 	
 viewpoint 	punto de vista

Anchor Standard

Assess how point of view or purpose shapes the content and style of text.

RI.8.6

Determine an author's point of view or purpose in a text and analyze how the author acknowledges and responds to conflicting evidence or viewpoints.

Essential Skills and Concepts:

- □ Understand and identify point of view
- □ Understand and identify purpose
- ☐ Identify conflicting viewpoints in text
- ☐ Analyze how an author addresses conflicting evidence or viewpoints

Question Stems and Prompts:

- ✓ What is the author's point of view/purpose in this text? How do you know?
- ✓ What conflicting viewpoints does the text explore?
- ✓ How does the author treat or respond to conflicting evidence?
- ✓ Is the author effective in his examination of conflicting evidence?

Academic Vocabulary	Spanish Cognates
 point of view 	punto de vista
 purpose 	propósito
analyze	analizar
 acknowledge 	
 respond 	responder
 conflicting 	
 evidence 	
 viewpoint 	punto de vista









Integrate and evaluate content presented in diverse media and formats, including visually and quantitatively, as well as in words.

RI.8.7

Evaluate the advantages and disadvantages of using different mediums (e.g., print or digital text, video, multimedia) to present a particular topic or idea.

Essential Skills and Concepts:

- □ Understand the differences in various mediums (print, video, multimedia)
- □ Compare the presentation of a topic in one or more mediums.
- □ Evaluate the effectiveness of using different mediums.

Question Stems and Prompts:

- ✓ What topic or idea is presented?
- ✓ How is the topic similar & different when presented in the various mediums?
- ✓ Which medium is most effective in presenting the topic? Why?
- ✓ What limitations are realized when using (medium) to present the topic?

Academic Vocabulary	Spanish Cognates
---------------------	------------------

•	evaluate	evaluar
•	advantage	ventaja
•	disadvantage	desventaja
•	medium	
•	digital	digital
•	multimedia	multimedia
•	particular	particular

Anchor Standard

Integrate and evaluate content presented in diverse media and formats, including visually and quantitatively, as well as in words.

RI.8.7

Evaluate the advantages and disadvantages of using different mediums (e.g., print or digital text, video, multimedia) to present a particular topic or idea.

Essential Skills and Concepts:

- □ Understand the differences in various mediums (print, video, multimedia)
- □ Compare the presentation of a topic in one or more mediums.
- □ Evaluate the effectiveness of using different mediums.

Question Stems and Prompts:

- ✓ What topic or idea is presented?
- ✓ How is the topic similar & different when presented in the various mediums?
- ✓ Which medium is most effective in presenting the topic? Why?
- ✓ What limitations are realized when using _____ (medium) to present the topic?

Academic Vocabulary Spanish Cognates

•	evaluate	evaluar
•	advantage	ventaja
•	disadvantage	desventaja
•	medium	
•	digital	digital
•	multimedia	multimedia
•	particular	particular







Delineate and evaluate the argument and specific claims in a text, including the validity of the reasoning as well as the relevance and sufficiency of the evidence.

RI.8.8

Delineate and evaluate the argument and specific claims in a text, assessing whether the reasoning is sound and the evidence is relevant and sufficient; recognize when irrelevant evidence is introduced.

Essential Skills and Concepts:

- □ Outline or trace the arguments and claims in text
- Understand and assess validity of reasoning
- Understand and evaluate relevance
- Determine if sufficient evidence is presented to support an argument or claim
- Recognize irrelevant evidence

Question Stems and Prompts:

- ✓ Identify the argument that is presented.
- ✓ What claims support the argument?
- ✓ In what manner are the argument and claims presented?
- ✓ Is the reasoning presented logical?
- ✓ What evidence is presented?
- ✓ Analyze what evidence is relevant and what evidence is irrelevant to the argument.

- Is enough evidence presented to support the argument?
- Is all of the evidence relevant? If not, why?

Academic Vocabulary	Spanish Cognates
 delineate 	delinear
 evaluate 	evaluar
 argument 	argumento
 specific 	específico
 claim 	reclamación
• text	texto
 assess 	
 reasoning 	razonamiento
sound	sonido
 evidence 	
relevant(pertinent)	pertinente
 sufficient 	suficiente
 irrelevant 	irrelevante

Anchor Standard

Delineate and evaluate the argument and specific claims in a text, including the validity of the reasoning as well as the relevance and sufficiency of the evidence.

RI.8.8

Delineate and evaluate the argument and specific claims in a text, assessing whether the reasoning is sound and the evidence is relevant and sufficient; recognize when irrelevant evidence is introduced.

Essential Skills and Concepts:

- □ Outline or trace the arguments and claims in text
- Understand and assess validity of reasoning
- □ Understand and evaluate relevance
- □ Determine if sufficient evidence is presented to support an argument or claim
- ☐ Recognize irrelevant evidence

Question Stems and Prompts:

- ✓ Identify the argument that is presented.
- ✓ What claims support the argument?
- ✓ In what manner are the argument and claims presented?
- ✓ Is the reasoning presented logical?
- ✓ What evidence is presented?
- ✓ Analyze what evidence is relevant and what evidence is irrelevant to the argument.
- Is enough evidence presented to support the argument?
- Is all of the evidence relevant? If not, why?

Academic Vocabulary		Spanish Cognates
•	delineate	delinear
•	evaluate	evaluar
•	argument	argumento
•	specific	específico
•	claim	reclamación
•	text	texto
•	assess	
•	reasoning	razonamiento
•	sound	sonido
•	evidence	
•	relevant(pertinent)	pertinente
•	sufficient	suficiente
•	irrelevant	irrelevante









Analyze how two or more texts address similar themes or topics in order to build knowledge or to compare the approaches the authors take.

RI.8.9

Analyze a case in which two or more texts provide conflicting information on the same topic and identify where the texts disagree on matters of fact or interpretation.

Essential Skills and Concepts:

- □ Compare & contrast texts
- ☐ Identify similar topics
- □ Identify conflicting information
- □ Distinguish between fact & interpretation

Question Stems and Prompts:

- ✓ Identify the topic both texts address.
- ✓ How do the texts differ in the information they present?
- ✓ Analyze how the texts present conflicting information on matters of fact or interpretation.

Academic Vocabulary • Analyze • case • text • conflict • disagree • interpretation • interpretación

Anchor Standard

Analyze how two or more texts address similar themes or topics in order to build knowledge or to compare the approaches the authors take.

RI.8.9

Analyze a case in which two or more texts provide conflicting information on the same topic and identify where the texts disagree on matters of fact or interpretation.

Essential Skills and Concepts:

- □ Compare & contrast texts
- □ Identify similar topics
- □ Identify conflicting information
- □ Distinguish between fact & interpretation

Question Stems and Prompts:

- ✓ Identify the topic both texts address.
- ✓ How do the texts differ in the information they present?
- ✓ Analyze how the texts present conflicting information on matters of fact or interpretation.

Academic Vocabulary		Spanish Cognates
•	Analyze	analizar
•	case	
•	text	texto
•	conflict	conflicto
•	disagree	
•	interpretation	interpretación









Read and comprehend complex literary and informational texts independently and proficiently.

RI.8.10

By the end of the year, read and comprehend literature, including stories, dramas, and poems, at the high end of grades 6-8 text complexity band independently and proficiently.

Essential Skills and Concepts:

- ☐ Read various forms of literary nonfiction fluently
- □ Demonstrate comprehension of various forms of literary text
- Read independently and comprehend complex texts
- Make an effort to independently read texts of increasing complexity
- Monitor comprehension

Question Stems and Prompts:

- ✓ What have you read independently lately?
- ✓ What are the topics/central ideas of the nonfiction texts that you have recently read?
- ✓ What topic did you enjoy the most?
- ✓ Have you read multiple books by the same author?
- Who is your favorite author?
- ✓ Do you think you are ready to read a more complex text or different type of literary nonfiction?
- What made this text or reading complex?
- Briefly summarize the central idea of the text.

Academic Vocabulary

- text complexity independent
- proficient
- comprehend

Spanish Cognates

complejidad del texto indenpendiente

comprender

Anchor Standard

Read and comprehend complex literary and informational texts independently and proficiently.

RI.8.10

By the end of the year, read and comprehend literature, including stories, dramas, and poems, at the high end of grades 6-8 text complexity band independently and proficiently.

Essential Skills and Concepts:

- ☐ Read various forms of literary nonfiction fluently
- □ Demonstrate comprehension of various forms of literary text
- Read independently and comprehend complex texts
- Make an effort to independently read texts of increasing complexity
- Monitor comprehension

Question Stems and Prompts:

- ✓ What have you read independently lately?
- ✓ What are the topics/central ideas of the nonfiction texts that you have recently read?
- ✓ What topic did you enjoy the most?
- ✓ Have you read multiple books by the same author?
- Who is your favorite author?
- ✓ Do you think you are ready to read a more complex text or different type of literary nonfiction?
- What made this text or reading complex?
- Briefly summarize the central idea of the text.

Academic Vocabulary

- text complexity
- independent
- proficient
- comprehend

Spanish Cognates

complejidad del texto indenpendiente

comprender







Write arguments to support claims in an analysis of substantive topics or texts, using valid reasoning and relevant and sufficient evidence.

W.8.1

Write arguments to support claims with clear reasons and relevant evidence.

- **a.** Introduce claim(s), acknowledge and distinguish the claim(s) from alternate or opposing claims, and organize the reasons and evidence logically.
- **b.** Support claim(s) with logical reasoning and relevant evidence, using accurate, credible sources and demonstrating an understanding of the topic or text.
- **c.** Use words, phrases, and clauses to create cohesion and clarify the relationships among claim(s), counterclaims, reasons, and evidence.
- **d.** Establish and maintain a formal style.
- **e.** Provide a concluding statement or section that follows from and supports the argument presented.

Essential Skills and Concepts:

- ☐ Write an argument with claims, reasons, and evidence
- ☐ Understand use of counterclaims in an argument essay
- ☐ Employ logical reasoning when supporting claims
- Understand what makes evidence relevant, accurate and credible
- ☐ Create cohesion & clarify relationships via choice
- □ Understand sentences of "formal style"
- ☐ Craft conclusions that support the argument

Question Stems and Prompts:

- ✓ Identify how you introduced your claim(s)
- ✓ How did you distinguish your claim(s) from opposing
- ✓ Support your claims with logical reasoning, relevant evidence, and accurate, credible resources that shows understanding of the topic or text.
- ✓ How are your claims & reasons organized?
- ✓ Establish and maintain a "formal" style when writing.
- How does your concluding statement (section) support the arguments presented?

Academic Vocabulary

opposing

Spanish Cognates

•	argument	argumento
•	claim	reclamación
•	relevant	pertinente
•	evidence	
•	acknowledge	
•	distinguish	distinguir
•	alternate	alterno

Anchor Standard

Write arguments to support claims in an analysis of substantive topics or texts, using valid reasoning and relevant and sufficient evidence.

W.8.1

Write arguments to support claims with clear reasons and relevant evidence.

- **a.** Introduce claim(s), acknowledge and distinguish the claim(s) from alternate or opposing claims, and organize the reasons and evidence logically.
- **b.** Support claim(s) with logical reasoning and relevant evidence, using accurate, credible sources and demonstrating an understanding of the topic or text.
- c. Use words, phrases, and clauses to create cohesion and clarify the relationships among claim(s), counterclaims, reasons, and evidence.
- **d.** Establish and maintain a formal style.
- **e.** Provide a concluding statement or section that follows from and supports the argument presented.

Essential Skills and Concepts:

- □ Write an argument with claims, reasons, and evidence
- ☐ Understand use of counterclaims in an argument essay
- ☐ Employ logical reasoning when supporting claims
- □ Understand what makes evidence relevant, accurate and credible
- ☐ Create cohesion & clarify relationships via choice
- ☐ Understand sentences of "formal style"
- ☐ Craft conclusions that support the argument

Question Stems and Prompts:

- ✓ Identify how you introduced your claim(s)
- ✓ How did you distinguish your claim(s) from opposing claims?
- ✓ Support your claims with logical reasoning, relevant evidence, and accurate, credible resources that shows understanding of the topic or text.
- How are your claims & reasons organized?
- ✓ Establish and maintain a "formal" style when writing.
- ✓ How does your concluding statement (section) support the arguments presented?

Academic Vocabulary Spanish Cognates

•	argument	argumento
•	claim	reclamación
•	relevant	pertinente
•	evidence	

acknowledge
 distinguish distinguir
 alternate alterno
 opposing oposición





oposición





counterclaim

W.8.1 – (Continued)

Academic Vocabulary	Spanish Cognates
 logical 	lógico
 reasoning 	razonamiento
 accurate 	
 credible 	creíble
 cohesion 	cohesión
clarify	aclarar

reconvención

W.8.1 – (Continued)

counterclaim

Academic Vocabulary • logical lógico • reasoning razonamiento • accurate • credible creíble • cohesion cohesión • clarify aclarar

reconvención







http://commoncore.tcoe.org/licensing

Write informative/explanatory texts to examine and convey complex ideas and information clearly and accurately through the effective selection, organization, and analysis of content.

W.8.2

Write informative/ explanatory texts, including career development documents (e.g., simple business letters and job applications), to examine a topic and convey complex ideas, concepts, and information through the selection, organization, and analysis of relevant content. CA

- a. Introduce a topic or thesis statement clearly, previewing what is to follow; organize ideas, concepts, and information into broader categories; include formatting (e.g., headings), graphics (e.g., charts, tables), and multimedia when useful to aiding comprehension. CA
- **b.** Develop the topic with relevant, well-chosen facts, definitions, concrete details, quotations, or other information and examples.
- **c.** Use appropriate and varied transitions to create cohesion and clarify the relationships among ideas and concepts.
- **d.** Use precise language and domain-specific vocabulary to inform about or explain the topic.
- e. Establish and maintain a formal style.
- **f.** Provide a concluding statement or section that follows from and supports the information or explanation presented.

Essential Skills and Concepts:

- ☐ Understand format & purpose of career development documents (business letter, job application)
- □ Craft a thesis statement
- □ Use formatting, graphics, media
- □ Provide relevant concrete details
- □ Use transitions
- □ Understand & use formal style
- □ Write conclusions

Question Stems and Prompts:

- How does your thesis statement preview the content of the essay?
- ✓ What categories of supporting details do you provide? Include relevant, well-chosen facts, definitions, concrete details, quotations, or other information and examples.
- ✓ How did you transition from various ideas and concepts?
- ✓ Are the transitions cohesive?
- ✓ Employ the use of formatting with headings, graphics, and/or multimedia to aid comprehension of the topic.
- ✓ What makes the piece formal?
- ✓ How does the conclusion support the information presented?

6th edition, 2/2019

Anchor Standard

Write informative/explanatory texts to examine and convey complex ideas and information clearly and accurately through the effective selection, organization, and analysis of content.

W 8 2

Write informative/ explanatory texts, including career development documents (e.g., simple business letters and job applications), to examine a topic and convey complex ideas, concepts, and information through the selection, organization, and analysis of relevant content. CA

- a. Introduce a topic or thesis statement clearly, previewing what is to follow; organize ideas, concepts, and information into broader categories; include formatting (e.g., headings), graphics (e.g., charts, tables), and multimedia when useful to aiding comprehension. CA
- **b.** Develop the topic with relevant, well-chosen facts, definitions, concrete details, quotations, or other information and examples.
- **c.** Use appropriate and varied transitions to create cohesion and clarify the relationships among ideas and concepts.
- **d.** Use precise language and domain-specific vocabulary to inform about or explain the topic.
- e. Establish and maintain a formal style.
- **f.** Provide a concluding statement or section that follows from and supports the information or explanation presented.

Essential Skills and Concepts:

- ☐ Understand format & purpose of career development documents (business letter, job application)
- □ Craft a thesis statement
- □ Use formatting, graphics, media
- □ Provide relevant concrete details
- □ Use transitions
- □ Understand & use formal style
- □ Write conclusions

Question Stems and Prompts:

- ✓ How does your thesis statement preview the content of the essay?
- ✓ What categories of supporting details do you provide? Include relevant, well-chosen facts, definitions, concrete details, quotations, or other information and examples.
- ✓ How did you transition from various ideas and concepts?
- ✓ Are the transitions cohesive?
- Employ the use of formatting with headings, graphics, and/or multimedia to aid comprehension of the topic.
- ✓ What makes the piece formal?
- ✓ How does the conclusion support the information presented?









W.8.2 – (Continued)

Academic Vocabulary

careerdevelopment

documentapplication

• convey/transmit

analysis

• relevant/pertinent

• thesis statement

preview

format

appropriate

varied

transitions

precise

Spanish Cognates

carrera desarrollo documento aplicación transmitir análisis

pertinente declaración de tesis

vista previa formato apropiado variado transición preciso

W.8.2 – (Continued)

Academic Vocabulary

careerdevelopment

• document

application

• convey/transmit

analysis

• relevant/pertinent

thesis statement

preview

• format

appropriate

varied

transitions

precise

Spanish Cognates

carrera

desarrollo

documento

aplicación

transmitir

análisis

pertinente

declaración de tesis

vista previa

formato

apropiado

variado

transición

preciso





Write narratives to develop real or imagined experiences or events using effective technique, well-chosen details, and well-structured event sequences.

W.8.3

Write narratives to develop real or imagined experiences or events using effective technique, relevant descriptive details, and well-structured event sequences.

- a. Engage and orient the reader by establishing a context and point of view and introducing a narrator and/or characters; organize an event sequence that unfolds naturally and logically.
- **b.** Use narrative techniques, such as dialogue, pacing, description, and reflection, to develop experiences, events, and/or characters.
- **c.** Use a variety of transition words, phrases, and clauses to convey sequence, signal shifts from one time frame or setting to another, and show the relationships among experiences and events.
- **d.** Use precise words and phrases, relevant descriptive details, and sensory language to capture the action and convey experiences and events.
- e. Provide a conclusion that follows from and reflects on the narrated experiences or events.

Essential Skills and Concepts:

- ☐ Understand narrative techniques: dialogue, pacing, description, events and/or characters
- ☐ Understand how the author uses a variety of transitional words and phrases to convey sequence from one time frame or setting to another
- ☐ Understand story plot line: exposition, rising action, climax, falling action, and resolution
- □ Understand literary devices
- □ Understand reflection
- □ Understand narrative organization textual structure
- □ Understand realistic and fictional conflict

Question Stems and Prompts:

- ✓ Who is the narrator? How does the author introduce the narrator?
- ✓ Establish a context and point of view in the narrative
- ✓ What event/events reveal the problem in the story?
- ✓ Does the author use dialogue to develop the plot? How does this dialogue convey the mood the author is creating?
- ✓ Who are the protagonist and the antagonist of the story? How do they affect the action and resolution?

Anchor Standard

Write narratives to develop real or imagined experiences or events using effective technique, well-chosen details, and well-structured event sequences.

25

W.8.3

Write narratives to develop real or imagined experiences or events using effective technique, relevant descriptive details, and well-structured event sequences.

- **a.** Engage and orient the reader by establishing a context and point of view and introducing a narrator and/or characters; organize an event sequence that unfolds naturally and logically.
- **b.** Use narrative techniques, such as dialogue, pacing, description, and reflection, to develop experiences, events, and/or characters.
- **c.** Use a variety of transition words, phrases, and clauses to convey sequence, signal shifts from one time frame or setting to another, and show the relationships among experiences and events.
- **d.** Use precise words and phrases, relevant descriptive details, and sensory language to capture the action and convey experiences and events.
- **e.** Provide a conclusion that follows from and reflects on the narrated experiences or events.

Essential Skills and Concepts:

- ☐ Understand narrative techniques: dialogue, pacing, description, events and/or characters
- ☐ Understand how the author uses a variety of transitional words and phrases to convey sequence from one time frame or setting to another
- ☐ Understand story plot line: exposition, rising action, climax, falling action, and resolution
- □ Understand literary devices
- □ Understand reflection
- ☐ Understand narrative organization textual structure
- ☐ Understand realistic and fictional conflict

Question Stems and Prompts:

- ✓ Who is the narrator? How does the author introduce the narrator?
- ✓ Establish a context and point of view in the narrative
- ✓ What event/events reveal the problem in the story?
- ✓ Does the author use dialogue to develop the plot? How does this dialogue convey the mood the author is creating?
- ✓ Who are the protagonist and the antagonist of the story? How do they affect the action and resolution?







W.8.3 – (Continued)

- ✓ Which character changed throughout the story?
- ✓ What details indicate that there was a resolution to the problem?
- ✓ What organization pattern did the author use? How do you know?
- ✓ Reflect on the events or experiences in the conclusion.

cademic Vocabulary	Spanish Cognates
• alama atama	

- characters
- setting
- rising/falling action
- climax clímaxresolution resolución
- story plot
- protagonist/antagonist
 protagonista / antagonista
- narrator narrador
 point of view punto de vista
 dialoguing dialogar
- organizational pattern patrón de organización

W.8.3 – (Continued)

- ✓ Which character changed throughout the story?
- ✓ What details indicate that there was a resolution to the problem?
- ✓ What organization pattern did the author use? How do you know?
- ✓ Reflect on the events or experiences in the conclusion.

Academic Vocabulary Spanish Cognates

- characters
- setting
- rising/falling action
- climax clímaxresolution resolución
- story plot
- protagonist/antagonist
 protagonista / antagonista
- narrator narrador
 point of view punto de vista
 dialoguing dialogar
- organizational pattern patrón de organización









Produce clear and coherent writing in which the development, organization, and style are appropriate to task, purpose, and audience.

W.8.4

Produce clear and coherent writing in which the development, organization, and style are appropriate to task, purpose, and audience (Grade-specific expectations for writing types are defined in standards 1-3 above.)

Essential Skills and Concepts:

- □ Understand the writing process
- Understand purpose for writing
- Understand audience
- Understand how to organize ideas and use transition to create cohesion among characters and ideas
- Organize well-crafted paragraphs

Question Stems and Prompts:

- Who is your audience? How will this affect your writing?
- ✓ What is your task or purpose?
- ✓ How will you organize your writing?
- ✓ What transitions will you use within and between paragraphs to help the reader?
- ✓ Does your conclusion refer to the thesis statement for continued cohesion?

Academic Vocabulary

Spanish Cognates

	•	1
•	audience	audiencia
•	organizational patterns	patrones de orgaización
•	transitions	transiciones
•	thesis statement	declaración de tesis
•	conclusion	conclusión

Anchor Standard

Produce clear and coherent writing in which the development, organization, and style are appropriate to task, purpose, and audience.

W.8.4

Produce clear and coherent writing in which the development, organization, and style are appropriate to task, purpose, and audience (Grade-specific expectations for writing types are defined in standards 1-3 above.)

Essential Skills and Concepts:

- □ Understand the writing process
- Understand purpose for writing
- Understand audience
- □ Understand how to organize ideas and use transition to create cohesion among characters and ideas
- Organize well-crafted paragraphs

Question Stems and Prompts:

- ✓ Who is your audience? How will this affect your writing?
- ✓ What is your task or purpose?
- ✓ How will you organize your writing?
- ✓ What transitions will you use within and between paragraphs to help the reader?
- ✓ Does your conclusion refer to the thesis statement for continued cohesion?

Academic Vocabulary

Spanish Cognates

aueillic v ocabulai y		Spanish Cognates	
•	audience	audiencia	
•	organizational patterns	patrones de orgaización	
•	transitions	transiciones	
•	thesis statement	declaración de tesis	







Develop and strengthen writing as needed by planning, revising, editing, rewriting, or trying a new approach.

W.8.5

With some guidance and support from peers and adults, develop and strengthen writing as needed by planning, revising, editing, rewriting, or trying a new approach focusing on how well purpose and audience have been addressed. (Editing for conventions should demonstrate command of Language standards 1-3 up to and including grade 8.)

Essential Skills and Concepts:

- Understand the importance of editing and revision
- Understand the importance of rewriting
- Understand the purpose for writing
- Support peers in the revision process
- Understand the use of editing and revision strategies
- Understand the use of sentence variety
- Understand the use of various literary devices

Question Stems and Prompts:

- How could you change the lead, order of events, organization of information, or for your audience or purpose?
- ✓ How could you change your thesis statement to better convey what you will be writing?
- ✓ How could you rearrange the sentences in this paragraph to exclude unnecessary information?
- How could you rearrange and include more sentences to make the paragraph more interesting?
- Is your conclusion strong, and does it reflect your writing?

Academic Vocabulary

Spanish Cognates revising la revisión de edición editing organization organización planning planificación rewriting reescritura

sentence variety

literary devices recursos literarios

6th edition, 2/2019

Anchor Standard

Develop and strengthen writing as needed by planning, revising, editing, rewriting, or trying a new approach.

W.8.5

With some guidance and support from peers and adults, develop and strengthen writing as needed by planning, revising, editing, rewriting, or trying a new approach focusing on how well purpose and audience have been addressed. (Editing for conventions should demonstrate command of Language standards 1-3 up to and including grade 8.)

Essential Skills and Concepts:

- Understand the importance of editing and revision
- Understand the importance of rewriting
- Understand the purpose for writing
- Support peers in the revision process
- Understand the use of editing and revision strategies
- Understand the use of sentence variety
- Understand the use of various literary devices

Question Stems and Prompts:

- How could you change the lead, order of events, organization of information, or for your audience or purpose?
- How could you change your thesis statement to better convey what you will be writing?
- ✓ How could you rearrange the sentences in this paragraph to exclude unnecessary information?
- How could you rearrange and include more sentences to make the paragraph more interesting?
- Is your conclusion strong, and does it reflect your writing?

Academic Vocabulary

literary devices

idemic Vocabulary		Spanish Cognates
• revi	sing	la revisión de
• edit	ing	edición
• orga	anization	organización
• plan	nning	planificación
• rew	riting	reescritura
• sen	tence variety	









recursos literarios

Use technology, including the Internet, to produce and publish writing and to interact and collaborate with others.

W.8.6

Use technology, including the Internet, to produce and publish writing and present the relationships between information and ideas efficiently as well as to interact and collaborate with others.

Essential Skills and Concepts:

- ☐ Type with proficiency
- ☐ Use key words to locate information on the internet
- ☐ Know how to site a variety of sources
- ☐ Use various computer programs/applications such as Google Docs, Word, PowerPoint, Excel, and Publisher to produce and publish documents/information.
- ☐ Know how to format and design page layouts
- □ Understand how to embed links into a document
- ☐ Use email, blogs, Edmodo, Moodle, Schoology, Google Classroom and other media/technology to interact and collaborate with others.

Question Stems and Prompts:

- ✓ How will you use technology to create this document?
- ✓ How can you include a link to resources within your document?
- ✓ Use grammar and spell check.
- ✓ How did you cite your work?
- ✓ How did you use technology to interact and collaborate with others?

Academic Vocabulary Spanish Cognates

		•		0
•	cite		citar	
•	collaborate		collaborar	
•	technology		tecnología	
•	publish		publicar	
•	produce		producir	
•	link		enlace	
•	URL		URL	
•	moodle			
•	software			
•	resources		recursos	

Anchor Standard

Use technology, including the Internet, to produce and publish writing and to interact and collaborate with others.

W.8.6

Use technology, including the Internet, to produce and publish writing and present the relationships between information and ideas efficiently as well as to interact and collaborate with others.

Essential Skills and Concepts:

- ☐ Type with proficiency
- ☐ Use key words to locate information on the internet
- ☐ Know how to site a variety of sources
- ☐ Use various computer programs/applications such as Google Docs, Word, PowerPoint, Excel, and Publisher to produce and publish documents/information.
- ☐ Know how to format and design page layouts
- □ Understand how to embed links into a document
- ☐ Use email, blogs, Edmodo, Moodle, Schoology, Google Classroom and other media/technology to interact and collaborate with others.

Question Stems and Prompts:

- ✓ How will you use technology to create this document?
- ✓ How can you include a link to resources within your document?
- ✓ Use grammar and spell check.
- ✓ How did you cite your work?
- ✓ How did you use technology to interact and collaborate with others?

Academic Vocabulary Spanish Cognates

•	cite	citar
•	collaborate	collaborar
•	technology	tecnología
•	publish	publicar
•	produce	producir
•	link	enlace
•	URL	URL
•	moodle	
•	software	
•	resources	recursos







Conduct short as well as more sustained research projects based on focused questions, demonstrating understanding of the subject under investigation.

W.8.7

Conduct short research projects to answer a question (including a self-generated question), drawing on several sources and generating additional related, focused questions that allow for multiple avenues of exploration.

Essential Skills and Concepts:

- Understand the steps of a research project
- Understand how to use computer publishing
- Know how to use advanced or focused internet searches
- Understand how to locate online resources: newspaper, library books, magazines, speakers, interview, published professional texts
- Know how to create a bibliography or citation page
- Understand paraphrasing
- Understand direct quotes

Question Stems and Prompts:

- What question does your report answer?
- ✓ What new questions do you have? How will you explore them for your research?
- ✓ Did you give credit for the information you used?
- ✓ How did you know that the source was credible?
- ✓ What is the correct way to site your sources in your bibliography or citation page?
- Show me where you found information
- Looking at these two sources, which source would be the most valid? Why?

Academic Vocabulary Spanish Cognates

•	paraphrase	parafrasear
•	credit	crédito
•	source	
•	cite	citar
•	bibliography	bibliografía
•	citation page	
•	valid	válido

Anchor Standard

Conduct short as well as more sustained research projects based on focused questions, demonstrating understanding of the subject under investigation.

W.8.7

Conduct short research projects to answer a question (including a self-generated question), drawing on several sources and generating additional related, focused questions that allow for multiple avenues of exploration.

Essential Skills and Concepts:

- Understand the steps of a research project
- Understand how to use computer publishing
- Know how to use advanced or focused internet searches
- Understand how to locate online resources: П newspaper, library books, magazines, speakers, interview, published professional texts
- Know how to create a bibliography or citation page
- Understand paraphrasing
- Understand direct quotes

Question Stems and Prompts:

- What question does your report answer?
- ✓ What new questions do you have? How will you explore them for your research?
- ✓ Did you give credit for the information you used?
- ✓ How did you know that the source was credible?
- ✓ What is the correct way to site your sources in your bibliography or citation page?
- Show me where you found information
- Looking at these two sources, which source would be the most valid? Why?

Academic Vocabulary **Spanish Cognates**

•	paraphrase	parafrasear
•	credit	crédito
•	source	
•	cite	citar
•	bibliography	bibliografia
•	citation page	
•	valid	válido









Gather relevant information from multiple print and digital sources, assess the credibility and accuracy of each source, and integrate the information while avoiding plagiarism.

W.8.8

Gather relevant information from multiple print and digital sources; using search terms effectively; assess the credibility and accuracy of each source; and quote or paraphrase the data and conclusions of others while avoiding plagiarism and following a standard format for citation.

Essential Skills and Concepts:

- ☐ Understand how to gather applicable information from digital sources
- ☐ Understand how to gather applicable information from printed sources
- ☐ Know how to assess credible sources
- ☐ Understand how to quote/paraphrase information without plagiarizing
- □ Be able to create a bibliography using a standard format for citation
- □ Understand how to create a bibliography/citation page

Question Stems and Prompts:

format

- ✓ Did you use "advanced search" to research your material?
- ✓ How do you know the information is credible?
- ✓ How do you know the source is credible?
- ✓ What format did you use when citing sources for your bibliography?

formato

- ✓ How did you site a digital source?
- ✓ Once you read the data, what did you do to summarize the information for easier readability?
- ✓ How do you quote or paraphrase without plagiarizing?

Academic Vocabulary Spanish Cognates • credible source

•	bibliography	bibliografía
•	citation page	
•	digital source	fuente digital
•	data	datos
•	paraphrase	parafrasear

Anchor Standard

Gather relevant information from multiple print and digital sources, assess the credibility and accuracy of each source, and integrate the information while avoiding plagiarism.

W.8.8

Gather relevant information from multiple print and digital sources; using search terms effectively; assess the credibility and accuracy of each source; and quote or paraphrase the data and conclusions of others while avoiding plagiarism and following a standard format for citation.

Essential Skills and Concepts:

- ☐ Understand how to gather applicable information from digital sources
- Understand how to gather applicable information from printed sources
- ☐ Know how to assess credible sources
- ☐ Understand how to quote/paraphrase information without plagiarizing
- ☐ Be able to create a bibliography using a standard format for citation
- □ Understand how to create a bibliography/citation page

Question Stems and Prompts:

- ✓ Did you use "advanced search" to research your material?
- ✓ How do you know the information is credible?
- ✓ How do you know the source is credible?
- ✓ What format did you use when citing sources for your bibliography?
- ✓ How did you site a digital source?
- ✓ Once you read the data, what did you do to summarize the information for easier readability?
- ✓ How do you quote or paraphrase without plagiarizing?

Academic Vocabulary • credible source Spanish Cognates

•	format	formato
•	bibliography	bibliografía
•	citation page	

• digital source fuente digital

• data datos

• paraphrase parafrasear









Draw evidence from literary or informational texts to support analysis, reflection, and research.

W.8.9

Draw evidence from literary or informational texts to support analysis, reflection, and research.

- a. Apply *grade 8 Reading standards* to literature (e.g., "Analyze how a modern work of fiction draws on themes, patterns of events, or character types from myths, traditional stories, or religious works such as the Bible, including describing how the material is rendered new").
- **b.** Apply *grade* 8 *Reading standards* to literary nonfiction (e.g., "Delineate and evaluate the argument and specific claims in a text, assessing whether the reasoning is sound and the evidence is relevant and sufficient; recognize when irrelevant evidence is introduced").

Essential Skills and Concepts:

- ☐ Identify themes, pattern of events & character types in literature
- □ Outline or trace the arguments and claims in text
- ☐ Understand and assess validity of reasoning
- ☐ Understand and evaluate relevance
- □ Determine if sufficient evidence is presented to support an argument or claim
- □ Recognize irrelevant evidence
- □ Analyze information, draw evidence and support analysis of the information (all of the above) both in literature and literary nonfiction for use in writing.

Question Stems and Prompts:

✓	After reading _	(literature or informational texts),
	write	(an essay or substitute) in which you
	argue((content). Support your position with
	evidence from	the text(s). Argument
✓	After reading _	(literature or informational texts),
	write	(a report, essay or substitutes) in which
	you analyze	(content), providing examples to
	clarify your an	alysis. Informative/Explanatory
✓	After reading _	(literature or informational texts),
	write	(a narrative or substitute) from the
	perspective of	(content). Narrative
	(http://ldc.org/r	resources)

Academic Vocabulary

Spanish Cognates

- evidence
- historical account relato histórico
- author's portrayal
- factual
- fictional ficticio
- support claims
- objective objetivo
- bias

Anchor Standard

Draw evidence from literary or informational texts to support analysis, reflection, and research.

W.8.9

Draw evidence from literary or informational texts to support analysis, reflection, and research.

- **a.** Apply *grade* 8 *Reading standards* to literature (e.g., "Analyze how a modern work of fiction draws on themes, patterns of events, or character types from myths, traditional stories, or religious works such as the Bible, including describing how the material is rendered new").
- **b.** Apply *grade* 8 *Reading standards* to literary nonfiction (e.g., "Delineate and evaluate the argument and specific claims in a text, assessing whether the reasoning is sound and the evidence is relevant and sufficient; recognize when irrelevant evidence is introduced").

Essential Skills and Concepts:

- ☐ Identify themes, pattern of events & character types in literature
- □ Outline or trace the arguments and claims in text
- ☐ Understand and assess validity of reasoning
- ☐ Understand and evaluate relevance
- □ Determine if sufficient evidence is presented to support an argument or claim
- □ Recognize irrelevant evidence
- Analyze information, draw evidence and support analysis of the information (all of the above) both in literature and literary nonfiction for use in writing.

Question Stems and Prompts:

✓	After reading _	(literature or informational texts)	
	write	(an essay or substitute) in which you	
	argue(content). Support your position with	
	evidence from the text(s). Argument		
\checkmark	After reading _	(literature or informational texts)	
	write	_ (a report, essay or substitutes) in which	
	you analyze	(content), providing examples to	
	clarify your analysis. <i>Informative/Explanatory</i>		
\checkmark	After reading	(literature or informational texts)	

Academic Vocabulary S

(http://ldc.org/resources)

Spanish Cognates

__ (a narrative or substitute) from the

(content). Narrative

- evidence
- historical account relato histórico
- author's portrayal

perspective of

- factual
- fictional ficticio
- support claims
- objective objetivo
- bias









Write routinely over extended time frames (time for research, reflection, and revision) and shorter time frames (a single sitting or a day or two) for a range of tasks, purposes, and audiences.

W.8.10

Write routinely over extended time frames (time for research, reflection, and revision) and shorter time frames (a single sitting or a day or two) for a range of discipline-specific tasks, purposes, and audiences.

Essential Skills and Concepts:

- □ Determine purpose and audience
- □ Understand the writing process
- □ Plan & self–monitor when writing
- □ Understand & use research skills
- ☐ Understand and use of reflective writing
- ☐ Use of revision strategies

Question Stems and Prompts:

- ✓ What is the purpose of this task?
- ✓ What is the time frame of the task?
- ✓ Who is the audience? What steps will you take to complete the task?
- ✓ What was the purpose for writing?
- ✓ Will your style be formal? Informal? Why?
- ✓ Is the thesis statement supported by evidence that can be traced throughout the writing?

Academic Vocabulary Spanish Cognates

aueiiiic vocabulai y		Spanish Cognates
•	research	investigación
•	reflection	reflexión
•	revision	revisión
•	time frame	
•	extended	extendido
•	purpose	propósito
•	audience	

Anchor Standard

Write routinely over extended time frames (time for research, reflection, and revision) and shorter time frames (a single sitting or a day or two) for a range of tasks, purposes, and audiences.

W.8.10

Write routinely over extended time frames (time for research, reflection, and revision) and shorter time frames (a single sitting or a day or two) for a range of discipline-specific tasks, purposes, and audiences.

Essential Skills and Concepts:

- □ Determine purpose and audience
- □ Understand the writing process
- □ Plan & self–monitor when writing
- □ Understand & use research skills
- ☐ Understand and use of reflective writing
- □ Use of revision strategies

Question Stems and Prompts:

- ✓ What is the purpose of this task?
- ✓ What is the time frame of the task?
- ✓ Who is the audience? What steps will you take to complete the task?
- ✓ What was the purpose for writing?
- ✓ Will your style be formal? Informal? Why?
- ✓ Is the thesis statement supported by evidence that can be traced throughout the writing?

Academic Vocabulary • research investigación • reflection reflexión • revision revisión • time frame • extended • purpose propósito













Prepare for and participate effectively in a range of conversations and collaborations with diverse partners, building on others' ideas and expressing their own clearly and persuasively.

SL.8.1

Engage effectively in a range of collaborative discussions (one-on-one, in groups, and teacher-led) with diverse partners on *grade 8 topics, texts, and issues*, building on others' ideas and expressing their own clearly.

- a. Come to discussions prepared, having read or researched material under study; explicitly draw on that preparation by referring to evidence on the topic, text, or issue to probe and reflect on ideas under discussion.
- **b.** Follow rules for collegial discussions and decision making, track progress toward specific goals and deadlines, and define individual roles as needed.
- c. Pose questions that connect the ideas of several speakers and respond to others' questions and comments with relevant evidence, observations, and ideas.
- **d.** Acknowledge new information expressed by others, and, when warranted, qualify or justify their own views in light of the evidence presented.

Essential Skills and Concepts:

- ☐ Understand and use the rules for having a conversation with different partners
- ☐ Read and study material prior to participating in group discussions
- ☐ Monitor progress so that deadlines can be met
- □ Pose questions that connect to the topic/ideas
- ☐ Respond appropriately with evidence, observations and ideas relevant to the topic
- □ Ouestion and reflect on discussions
- ☐ Acknowledge the contributions of others
- Modify opinions based on new information or evidence

Question Stems and Prompts:

- What preparation or research have you done in order to fully participate in the discussion?
- ✓ What progress has been made as a result of the discussion?

✓	My thought(s)	before	discussion	are
----------	---------------	--------	------------	-----

Prepare	a question to	discuss	based	on
	Prepare a	Prepare a question to	Prepare a question to discuss	Prepare a question to discuss based

6th edition, 2/2019

Anchor Standard

Prepare for and participate effectively in a range of conversations and collaborations with diverse partners, building on others' ideas and expressing their own clearly and persuasively.

SL.8.1

Engage effectively in a range of collaborative discussions (one-on-one, in groups, and teacher-led) with diverse partners on *grade 8 topics, texts, and issues*, building on others' ideas and expressing their own clearly.

- a. Come to discussions prepared, having read or researched material under study; explicitly draw on that preparation by referring to evidence on the topic, text, or issue to probe and reflect on ideas under discussion.
- **b.** Follow rules for collegial discussions and decision making, track progress toward specific goals and deadlines, and define individual roles as needed.
- c. Pose questions that connect the ideas of several speakers and respond to others' questions and comments with relevant evidence, observations, and ideas.
- **d.** Acknowledge new information expressed by others, and, when warranted, qualify or justify their own views in light of the evidence presented.

Essential Skills and Concepts:

- ☐ Understand and use the rules for having a conversation with different partners
- ☐ Read and study material prior to participating in group discussions
- ☐ Monitor progress so that deadlines can be met
- ☐ Pose questions that connect to the topic/ideas
- □ Respond appropriately with evidence, observations and ideas relevant to the topic
- ☐ Question and reflect on discussions
- ☐ Acknowledge the contributions of others
- ☐ Modify opinions based on new information or evidence

Question Stems and Prompts:

- ✓ What preparation or research have you done in order to fully participate in the discussion?
- ✓ What progress has been made as a result of the discussion?

\checkmark	My thought(s)	before discussion are	

✓	Prepare	a question	to	discuss	based	on
---	---------	------------	----	---------	-------	----







SL.8.1 – (Continued)

- ✓ How will you make sure that you are all working together collaboratively?
- ✓ What role do you play in the discussion? Does it require any specific actions?
- ✓ How does the information presented connect with other information?
- ✓ How has the new information affected your own views?
- ✓ Has the information or evidence you heard caused a change in your thinking?

Anadomia Vasahulam Snanish Cognetes		
Academic Vocabulary	Spanish Cognates	
 collaborative 	colaboración	
 diverse 	diverso	
express	expresar	
 explicit 	explícito	
 reflect 	reflexionar	
 evidence 		
 deadlines 		
 collegial 	colegiado	
pose		
 respond 	responder	
 relevant/pertinent 	pertinente	
 acknowledge 	reconocer	
 warrant 		
 qualify 	calificar	
 justify 	justificar	

SL.8.1 – (Continued)

- ✓ How will you make sure that you are all working together collaboratively?
- ✓ What role do you play in the discussion? Does it require any specific actions?
- ✓ How does the information presented connect with other information?
- ✓ How has the new information affected your own views?
- ✓ Has the information or evidence you heard caused a change in your thinking?

Academic Vocabulary		Spanish Cognates
•	collaborative	colaboración
•	diverse	diverso
•	express	expresar
•	explicit	explícito
•	reflect	reflexionar
•	evidence	
•	deadlines	
•	collegial	colegiado
•	pose	
•	respond	responder
•	relevant/pertinent	pertinente
•	acknowledge	reconocer
•	warrant	
•	qualify	calificar
•	justify	justificar







Integrate and evaluate information presented in diverse media and formats, including visually, quantitatively, and orally.

SL.8.2

Analyze the purpose of information presented in diverse media and formats (e.g., visually, quantitatively, orally) and evaluate the motives (e.g., social, commercial, political) behind its presentation.

Essential Skills and Concepts:

- ☐ Know that media is used to present information
- ☐ Analyze why information is being presented using a particular format or media
- □ Evaluate the motive of the presenter

Question Stems and Prompts:

- ✓ How does the speaker use media?
- ✓ What is the effect of using visual formats to deliver the information?
- ✓ What is the motive of the presentation?
- ✓ Given the speaker's motive, was the use of diverse media effective?
- ✓ Do you think the speaker's motives were political, social, or commercial?
- ✓ Would you have chosen a different format to present this information? Why or why not?
- ✓ What did you consider in your analysis of the speaker's motive and how the information was presented?

Academic Vocabulary

Spanish Cognates medios de comunicación

•	media	medios de comunica
•	format	formato
•	visual	visual
•	quantitative	cuantitativo
•	oral	oral
•	motive	motivo
•	evaluate	evaluar
•	social	social
•	commercial	comercial
•	political	político

Anchor Standard

Integrate and evaluate information presented in diverse media and formats, including visually, quantitatively, and orally.

SL.8.2

Analyze the purpose of information presented in diverse media and formats (e.g., visually, quantitatively, orally) and evaluate the motives (e.g., social, commercial, political) behind its presentation.

Essential Skills and Concepts:

- ☐ Know that media is used to present information
- ☐ Analyze why information is being presented using a particular format or media
- □ Evaluate the motive of the presenter

Question Stems and Prompts:

- ✓ How does the speaker use media?
- ✓ What is the effect of using visual formats to deliver the information?
- ✓ What is the motive of the presentation?
- ✓ Given the speaker's motive, was the use of diverse media effective?
- ✓ Do you think the speaker's motives were political, social, or commercial?
- ✓ Would you have chosen a different format to present this information? Why or why not?
- ✓ What did you consider in your analysis of the speaker's motive and how the information was presented?


Academic Vocabulary

Spanish Cognates

•	media	medios de comunicación
•	format	formato
•	visual	visual
•	quantitative	cuantitativo
•	oral	oral
•	motive	motivo
•	evaluate	evaluar
•	social	social
•	commercial	comercial
•	political	político







Evaluate a speaker's point of view, reasoning, and use of evidence and rhetoric.

SL.8.3

Delineate a speaker's argument and specific claims, evaluating the soundness of the reasoning and relevance and sufficiency of the evidence and identifying when irrelevant evidence is introduced.

Essential Skills and Concepts:

- ☐ Identify the arguments and claims
- ☐ Analyze and determine whether the speaker's claims are sound and logical
- □ Determine whether the speaker has used sufficient evidence to support the claims and arguments
- ☐ Know when evidence cited is irrelevant to the topic or claim

Question Stems and Prompts:

- ✓ Is the speaker's argument valid? Why or why not?
- ✓ Is the speaker's argument reasonable and based on logic?
- ✓ Were you able to follow the speaker's reasoning?
- ✓ Which claims were supported by the speaker? Which claims were unsupported?
- ✓ Can you find an example of a claim the speaker made that was not supported by evidence?
- ✓ Rate the soundness of this presentation.

Academic Vocabulary	Spanish	Cognates
---------------------	---------	----------

auc	illic v ocabulat y	Spanish Cognaccs
•	argument	argumento
•	validity	validez
•	claims	reclamaciones
•	speaker	
•	supported	
•	unsupported	
•	appropriate	apropiado
•	proficiency	
•	reasoning	rezonamiento
•	delineate	delinear
•	relevance/pertinence	pertinencia

Anchor Standard

Evaluate a speaker's point of view, reasoning, and use of evidence and rhetoric.

SL.8.3

Delineate a speaker's argument and specific claims, evaluating the soundness of the reasoning and relevance and sufficiency of the evidence and identifying when irrelevant evidence is introduced.

Essential Skills and Concepts:

- ☐ Identify the arguments and claims
- ☐ Analyze and determine whether the speaker's claims are sound and logical
- □ Determine whether the speaker has used sufficient evidence to support the claims and arguments
- ☐ Know when evidence cited is irrelevant to the topic or claim

Question Stems and Prompts:

- ✓ Is the speaker's argument valid? Why or why not?
- ✓ Is the speaker's argument reasonable and based on logic?
- ✓ Were you able to follow the speaker's reasoning?
- ✓ Which claims were supported by the speaker? Which claims were unsupported?
- ✓ Can you find an example of a claim the speaker made that was not supported by evidence?
- ✓ Rate the soundness of this presentation.

Academic Vocabulary Spanish Cognates

•	argument	argumento
•	validity	validez
•	claims	reclamaciones
•	speaker	
•	supported	

unsupportedappropriate apropiado

proficiency

reasoning rezonamiento
 delineate delinear
 relevance/pertinence pertinencia









Present information, findings, and supporting evidence such that listeners can follow the line of reasoning and the organization, development, and style are appropriate to task, purpose, and audience.

SL.8.4

Present claims and findings (e.g., argument, narrative, response to literature presentations), emphasizing salient points in a focused, coherent manner with relevant evidence, sound valid reasoning and well-chosen details; use appropriate eye contact, adequate volume, and clear pronunciation. CA

a. Plan and present a narrative that: establishes a context and point of view, presents a logical sequence, uses narrative techniques (e.g., dialogue, pacing, description, sensory language), uses a variety of transitions, and provides a conclusion that reflects the experience. CA

Essential Skills:

- □ Plan and deliver a presentation
- □ Distinguish between a claim and a finding
- □ Understand the structure for a narrative presentation
- ☐ Establish a context and viewpoint
- ☐ Present events in a logical sequence
- □ Understand sequencing ideas logically
- Use techniques such as dialogue, pacing, description and sensory language when presenting information
- ☐ Speak with adequate volume and clear pronunciation
- □ Provide a conclusion based on experience

Question Stems and Prompts:

- ✓ What is the prompt? (argumentative, narrative, informative, response to literature)
- ✓ How you will plan your presentation?
- ✓ What is your thesis?
- ✓ What evidence did you produce to support the thesis?
- ✓ Where could you add more evidence to support your claim?
- ✓ When you present your claim, is there cohesion from the beginning though the end?
- ✓ What points will you emphasize?
- ✓ Evaluate your use of eye contact, volume, and clear pronunciation in your presentation.

Academic Vocabulary

Spanish Cognates

	•	
•	prompt	
•	argument	argumento
•	narrative	narración(n) narrativo (adj.)
•	information	información
•	response to literature	respuesta a la literatura
•	presentation	presentación

6th edition, 2/2019

Anchor Standard

Present information, findings, and supporting evidence such that listeners can follow the line of reasoning and the organization, development, and style are appropriate to task, purpose, and audience.

SL.8.4

Present claims and findings (e.g., argument, narrative, response to literature presentations), emphasizing salient points in a focused, coherent manner with relevant evidence, sound valid reasoning and well-chosen details; use appropriate eye contact, adequate volume, and clear pronunciation. CA

a. Plan and present a narrative that: establishes a context and point of view, presents a logical sequence, uses narrative techniques (e.g., dialogue, pacing, description, sensory language), uses a variety of transitions, and provides a conclusion that reflects the experience. CA

Essential Skills:

- □ Plan and deliver a presentation
- ☐ Distinguish between a claim and a finding
- ☐ Understand the structure for a narrative presentation
- ☐ Establish a context and viewpoint
- ☐ Present events in a logical sequence
- □ Understand sequencing ideas logically
- ☐ Use techniques such as dialogue, pacing, description and sensory language when presenting information
- ☐ Speak with adequate volume and clear pronunciation
- ☐ Provide a conclusion based on experience

Question Stems and Prompts:

- ✓ What is the prompt? (argumentative, narrative, informative, response to literature)
- ✓ How you will plan your presentation?
- ✓ What is your thesis?
- ✓ What evidence did you produce to support the thesis?
- ✓ Where could you add more evidence to support your claim?
- ✓ When you present your claim, is there cohesion from the beginning though the end?
- ✓ What points will you emphasize?
- ✓ Evaluate your use of eye contact, volume, and clear pronunciation in your presentation.

Academic Vocabulary

Spanish Cognates

•	prompt	
•	argument	argumento
•	narrative	narración(n) narrativo (adj.)
•	information	información
•	response to literature	respuesta a la literatura







presentation



presentación

SL.8.4 – (Continued)

Academic Vocabulary Spanish

• thesis

evidencecohesion

claimemphasize

Spanish Cognates

tesis

cohesión reclamación enfatizar

SL.8.4 – (Continued)

Academic Vocabulary Spanish Cognates

• thesis

evidence

cohesionclaim

• emphasize

tesis


cohesión reclamación

enfatizar









Make strategic use of digital media and visual displays of data to express information and enhance understanding of presentations.

SL.8.5

Integrate multimedia and visual displays into presentations to clarify information, strengthen claims and evidence, and add interest.

Essential Skills:

- □ Be proficient in using multimedia components to enhance presentation such as video cameras, projectors, presentation applications, and document cameras
- Select appropriate multimedia and visual displays to enhance and strengthen information in presentations, rather than detract.

Question Stems and Prompts:

- What is the message or information you want to convey to your audience?
- ✓ What digital media did you use to enhance your presentation?
- ✓ How did the use of this technology help convey your presentation's message to your audience?
- ✓ What could you do to keep your presentation focused on your subject matter?
- ✓ What other technology can you use to help clarify your presentation?

Academic Vocabulary

Spanish Cognates multimedia multimedia technology tecnología presentation presentación message mensaje medios digitales digital media visual displays visuales data datos components componentes clarify aclarar

6th edition, 2/2019

Anchor Standard

Make strategic use of digital media and visual displays of data to express information and enhance understanding of presentations.

SL.8.5

Integrate multimedia and visual displays into presentations to clarify information, strengthen claims and evidence, and add interest.

Essential Skills:

- □ Be proficient in using multimedia components to enhance presentation such as video cameras. projectors, presentation applications, and document cameras
- Select appropriate multimedia and visual displays to enhance and strengthen information in presentations, rather than detract.

Question Stems and Prompts:

- What is the message or information you want to convey to your audience?
- What digital media did you use to enhance your presentation?
- ✓ How did the use of this technology help convey your presentation's message to your audience?
- ✓ What could you do to keep your presentation focused on your subject matter?
- ✓ What other technology can you use to help clarify your presentation?


Academic Vocabulary

ademic Vocabulary	Spanish Cognates
 multimedia 	multimedia
 technology 	tecnología
 presentation 	presentación
 message 	mensaje
 digital media 	medios digitales
 visual displays 	visuales
• data	datos
 components 	componentes
 clarify 	aclarar









Adapt speech to a variety of contexts and communicative tasks, demonstrating command of formal English when indicated or appropriate.

SL.8.6

Adapt speech to a variety of contexts and tasks, demonstrating a command of formal English when indicated or appropriate. (See grade 8 Language standards 1 and 3.)

Essential Skills:

- □ Identify your audience
- ☐ Understand the difference between formal and informal language
- □ Identify the task or purpose of your speech
- □ Understand the use of content appropriate vocabulary
- ☐ Enunciate and speak at appropriate volume and pace

Question Stems and Prompts:

- ✓ What is the purpose of the speech?
- ✓ Who is your audience, and how will your audience affect your vocabulary?
- ✓ Will you use formal or informal language? Why?
- ✓ What will you do to emphasize the main points of your speech?
- ✓ Will you allow time for questions and answers after you have concluded your speech?
- ✓ Will you be prepared to use appropriate language to answer questions in an appropriate manner?
- ✓ Is there any vocabulary you can change to make your presentation more effective?

Academic Vocabulary Spanish Cognates

aut	illic v ocabulat y	Spanish Cognates
•	purpose	propósito
•	formal	formal
•	informal	informal
•	emphasize	enfatizar
•	appropriate language	lenguaje apropiado
•	vocabulary	vocabulario
•	affective	afectivo
•	presentation	presentación

Anchor Standard

Adapt speech to a variety of contexts and communicative tasks, demonstrating command of formal English when indicated or appropriate.

SL.8.6

Adapt speech to a variety of contexts and tasks, demonstrating a command of formal English when indicated or appropriate. (See grade 8 Language standards 1 and 3.)

Essential Skills:

- □ Identify your audience
- ☐ Understand the difference between formal and informal language
- ☐ Identify the task or purpose of your speech
- □ Understand the use of content appropriate vocabulary
- □ Enunciate and speak at appropriate volume and pace

Question Stems and Prompts:

- ✓ What is the purpose of the speech?
- ✓ Who is your audience, and how will your audience affect your vocabulary?
- ✓ Will you use formal or informal language? Why?
- ✓ What will you do to emphasize the main points of your speech?
- ✓ Will you allow time for questions and answers after you have concluded your speech?
- ✓ Will you be prepared to use appropriate language to answer questions in an appropriate manner?
- ✓ Is there any vocabulary you can change to make your presentation more effective?

Academic Vocabulary Spanish Cognates

•	purpose	propósito
•	formal	formal
•	informal	informal
•	emphasize	enfatizar
•	appropriate language	lenguaje apropiado
•	vocabulary	vocabulario
•	affective	afectivo
•	presentation	presentación







Demonstrate command of the conventions of Standard English grammar and usage when writing or speaking.

L.8.1

Demonstrate command of the conventions of Standard English grammar and usage when writing or speaking.

- **a.** Explain the function of verbals (gerunds, participles, infinitives) in general and their function in particular sentences.
- **b.** Form and use verbs in the active and passive voice.
- **c.** Form and use verbs in the indicative, imperative, interrogative, conditional, and subjunctive mood.
- **d.** Recognize and correct inappropriate shifts in verb voice and mood.

Essential Skills and Concepts:

- □ Understand and correctly use all parts of speech
- □ Understand the use of gerunds, participles, and infinitives
- ☐ Understand the difference between various pronouns, (subject, object, possessive, singular, plural; first, second, and third person pronouns; antecedent and indefinite pronouns)
- ☐ Understand and correctly use verbs in the indicative, imperative, interrogative, conditional and subjunctive mood.
- ☐ Have a command of conventions when writing and/or speaking
- □ Use modifiers clearly and correctly

Question Stems and Prompts:

- ✓ Can you change this subject/predicate sentence to begin with a gerund to help make this sentence more interesting?
- ✓ How can you change this verb to make your writing more exact?
- ✓ This sentence is written in passive voice; how can you change it to active voice?
- ✓ What verb can you use to help make a strong (interrogative, imperative, subjunctive, conditional) mood sentence?
- ✓ How can you change _____ to make it correct in Standard English?
- ✓ Use your editing skills to correct _____to make the meaning clearer.
- ✓ Is this pronoun used as an object? Subject? How do you know? Is the pronoun used correctly?

Anchor Standard

Demonstrate command of the conventions of Standard English grammar and usage when writing or speaking.

L.8.1

Demonstrate command of the conventions of Standard English grammar and usage when writing or speaking.

- **a.** Explain the function of verbals (gerunds, participles, infinitives) in general and their function in particular sentences.
- **b.** Form and use verbs in the active and passive voice.
- **c.** Form and use verbs in the indicative, imperative, interrogative, conditional, and subjunctive mood.
- **d.** Recognize and correct inappropriate shifts in verb voice and mood.

Essential Skills and Concepts:

- □ Understand and correctly use all parts of speech
- ☐ Understand the use of gerunds, participles, and infinitives
- ☐ Understand the difference between various pronouns, (subject, object, possessive, singular, plural; first, second, and third person pronouns; antecedent and indefinite pronouns)
- ☐ Understand and correctly use verbs in the indicative, imperative, interrogative, conditional and subjunctive mood.
- ☐ Have a command of conventions when writing and/or speaking
- ☐ Use modifiers clearly and correctly

Question Stems and Prompts:

- ✓ Can you change this subject/predicate sentence to begin with a gerund to help make this sentence more interesting?
- ✓ How can you change this verb to make your writing more exact?
- ✓ This sentence is written in passive voice; how can you change it to active voice?
- ✓ What verb can you use to help make a strong (interrogative, imperative, subjunctive, conditional) mood sentence?
- ✓ How can you change _____ to make it correct in Standard English?
- ✓ Use your editing skills to correct ______to make the meaning clearer.
- ✓ Is this pronoun used as an object? Subject? How do you know? Is the pronoun used correctly?









L.8.1 – (Continued)

Academic Vocabulary

- active voice passive voice
- exact
- edit
- verb mood
- verb tone
- indicative mood
- imperative mood
- interrogative mood subjunctive mood
- conditional mood

Spanish Cognates

voz activa voz pasiva exacto editar modo del verbo

tono del verbo modo indicativo modo imperativo modo interogativo modo subjunctivo modo condicional

L.8.1 – (Continued)

Academic Vocabulary

- active voice
- passive voice
- exact
- edit
- verb mood
- verb tone
- indicative mood
- imperative mood
- interrogative mood
- subjunctive mood conditional mood

Spanish Cognates

voz activa voz pasiva

exacto editar

modo del verbo tono del verbo modo indicativo

modo imperativo modo interogativo modo subjunctivo

modo condicional







Demonstrate command of the conventions of standard English capitalization, punctuation, and spelling when writing.

L.8.2

Demonstrate command of the conventions of standard English capitalization, punctuation, and spelling when writing.

- **a.** Use punctuation (comma, ellipsis, dash) to indicate a pause or break.
- **b.** Use an ellipsis to indicate an omission.
- **c.** Spell correctly.

Essential Skills and Concepts:

- □ Understand the use of proper English conventions for a brief pause in a sentence (comma, ellipsis, and dash)
- □ Understand that ellipsis indicates an omission
- ☐ Understand that a dash signals an abrupt pause
- □ Understand that a comma indicates a brief pause
- □ Understand homophones

Question Stems and Prompts:

- ✓ You want to set off this information in this sentence, what punctuation would you use?
- ✓ You left some information out, or omitted some words, but want your reader to know there is more information. What punctuation should you use to indicate this right here?
- ✓ What would be a homophone for this word?

Academic Vocabulary Spanish Cognates

•	homophone	homófono	
•	comma	coma	
•	ellipsis	elipsis	
•	dash		
•	omission	omisión	
•	pause	pausa	

Anchor Standard

Demonstrate command of the conventions of standard English capitalization, punctuation, and spelling when writing.

L.8.2

Demonstrate command of the conventions of standard English capitalization, punctuation, and spelling when writing.

- **a.** Use punctuation (comma, ellipsis, dash) to indicate a pause or break.
- **b.** Use an ellipsis to indicate an omission.
- **c.** Spell correctly.

Essential Skills and Concepts:

- ☐ Understand the use of proper English conventions for a brief pause in a sentence (comma, ellipsis, and dash)
- □ Understand that ellipsis indicates an omission
- □ Understand that a dash signals an abrupt pause
- □ Understand that a comma indicates a brief pause
- □ Understand homophones

Question Stems and Prompts:

- ✓ You want to set off this information in this sentence, what punctuation would you use?
- ✓ You left some information out, or omitted some words, but want your reader to know there is more information. What punctuation should you use to indicate this right here?
- ✓ What would be a homophone for this word?

Academic Vocabulary • homophone • homofono • compa

comma comaellipsis elipsisdash

omission omisión pause pausa

pause







Apply knowledge of language to understand how language functions in different contexts, to make effective choices for meaning or style, and to comprehend more fully when reading or listening.

L.8.3

Use knowledge of language and its conventions when writing, speaking, reading, or listening.

a. Use verbs in the active and passive voice and in the conditional and subjunctive mood to achieve particular effects (e.g., emphasizing the actor or the action; expressing uncertainty or describing a state contrary to fact).

Essential Skills and Concepts:

- □ Understand active and passive voice
- ☐ Understand conditional and subjunctive moods

Question Stems and Prompts:

- ✓ What should you do to this sentence to express active voice?
- ✓ Which sentences in this paragraph are written in passive voice: which express active voice? Which sentences should you change to make all the sentences uniform?
- ✓ The mood of this sentence is conditional, how can you change some words to make it indicative?
- ✓ Why is it important to write in the same voice?

Academic Vocabulary

voice

indicative mood

active voice passive voice uniform mood conditional mood woz activa voz pasiva uniforme modo modo condicional

VOZ

Spanish Cognates

modo indicativo

Anchor Standard

Apply knowledge of language to understand how language functions in different contexts, to make effective choices for meaning or style, and to comprehend more fully when reading or listening.

L.8.3

Use knowledge of language and its conventions when writing, speaking, reading, or listening.

a. Use verbs in the active and passive voice and in the conditional and subjunctive mood to achieve particular effects (e.g., emphasizing the actor or the action; expressing uncertainty or describing a state contrary to fact).

Essential Skills and Concepts:

- □ Understand active and passive voice
- □ Understand conditional and subjunctive moods

Question Stems and Prompts:

- ✓ What should you do to this sentence to express active voice?
- ✓ Which sentences in this paragraph are written in passive voice: which express active voice? Which sentences should you change to make all the sentences uniform?
- ✓ The mood of this sentence is conditional, how can you change some words to make it indicative?

Spanish Cognates

✓ Why is it important to write in the same voice?

Academic Vocabulary

	v	
•	active voice	voz activa
•	passive voice	voz pasiva
•	uniform	uniforme
•	mood	modo

conditional mood modo condicional indicative mood modo indicativo

voice voz







Determine or clarify the meaning of unknown and multiplemeaning words and phrases by using context clues, analyzing meaningful word parts, and consulting general and specialized reference materials, as appropriate.

L.8.4

Determine or clarify the meaning of unknown and multiplemeaning of words or phrases based on *grade 8 reading and content,* choosing flexibly from a range of strategies.

- **a.** Use context (e.g., the overall meaning of a sentence or paragraph; a word's position or function in a sentence) as a clue to the meaning of a word or phrase.
- **b.** Use common, grade-appropriate Greek or Latin affixes and roots a clues to the meaning of a word (e.g., *precede*, *recede*, *secede*).
- c. Consult general and specialized reference materials (e.g., dictionaries, glossaries, thesauruses), both print and digital, to find the pronunciation of a word or determine or clarify its precise meaning or its part of speech or trace the etymology of words. CA
- **d.** Verify the preliminary determination of the meaning of a word or phrase (e.g., by checking the inferred meaning in context or in a dictionary).

Essential Skills and Concepts:

- ☐ Understand textual clues in a sentence (similar, opposite, explanation)
- ☐ Understand Greek and Latin affix and roots are clues to meaning
- ☐ Understand how to use specialized reference materials (e.g., dictionaries, glossaries, thesauruses) both print and digital
- □ Understand context clues for word meaning

Question Stems and Prompts:

- ✓ When you come to a word you don't understand, you should?
- ✓ What is the main idea of this sentence? Does it help you understand the word?
- ✓ Do you see a word that is similar or opposite of the word you don't understand that can help you with the meaning?
- ✓ Look at this affix, what does it mean? What does the whole word mean?
- ✓ What is the root meaning? How does that help you identify the word?
- ✓ Look in your thesaurus. Now, what does this word mean?
- ✓ Reread the sentence. Which words nearby will help you understand the meaning of the word?

6th edition, 2/2019

Anchor Standard

Determine or clarify the meaning of unknown and multiplemeaning words and phrases by using context clues, analyzing meaningful word parts, and consulting general and specialized reference materials, as appropriate.

L.8.4

Determine or clarify the meaning of unknown and multiplemeaning of words or phrases based on *grade 8 reading and content*, choosing flexibly from a range of strategies.

- **a.** Use context (e.g., the overall meaning of a sentence or paragraph; a word's position or function in a sentence) as a clue to the meaning of a word or phrase.
- **b.** Use common, grade-appropriate Greek or Latin affixes and roots a clues to the meaning of a word (e.g., *precede*, *recede*, *secede*).
- c. Consult general and specialized reference materials (e.g., dictionaries, glossaries, thesauruses), both print and digital, to find the pronunciation of a word or determine or clarify its precise meaning or its part of speech or trace the etymology of words. CA
- **d.** Verify the preliminary determination of the meaning of a word or phrase (e.g., by checking the inferred meaning in context or in a dictionary).

Essential Skills and Concepts:

- ☐ Understand textual clues in a sentence (similar, opposite, explanation)
- ☐ Understand Greek and Latin affix and roots are clues to meaning
- ☐ Understand how to use specialized reference materials (e.g., dictionaries, glossaries, thesauruses) both print and digital
- □ Understand context clues for word meaning

Question Stems and Prompts:

- ✓ When you come to a word you don't understand, you should _____?
- ✓ What is the main idea of this sentence? Does it help you understand the word?
- ✓ Do you see a word that is similar or opposite of the word you don't understand that can help you with the meaning?
- ✓ Look at this affix, what does it mean? What does the whole word mean?
- ✓ What is the root meaning? How does that help you identify the word?
- ✓ Look in your thesaurus. Now, what does this word mean?
- ✓ Reread the sentence. Which words nearby will help you understand the meaning of the word?









L 8.4 – (Continued)

Academic Vocabulary Spanish Cognates

Greek affix afijo griego
 Latin affix afijo latino
 affix afijo
 thesaurus tesauro
 similar similar
 opposite contrario

context clues

dictionary diccionario

L 8.4 – (Continued)

Academic Vocabulary Spanish Cognates

Greek affix afijo griego
 Latin affix afijo latino
 affix afijo
 thesaurus tesauro
 similar similar
 opposite contrario

context clues

dictionary diccionario









Demonstrate understanding of figurative language, word relationships, and nuances in word meanings.

L.8.5

Demonstrate understanding of figurative language, word relationships, and nuances in word meanings.

- **a.** Interpret figures of speech (e.g., verbal irony, puns) in context.
- **b.** Use the relationship between particular words to better understand each of the words.
- **c.** Distinguish among the connotations (associations) of words with similar denotations (definitions) (e.g., bullheaded, willful, firm, persistent, resolute.)

Essential Skills and Concepts:

- □ Understand figurative language (simile, metaphor personification, pun, irony)
- ☐ Understand the use of analogies (synonyms, antonyms, cause/effect, part/whole, item/category, item/use/item/place)
- □ Understand denotation and connotations

Question Stems and Prompts:

- ✓ Can you change this sentence and use a metaphor or a simile to help create image?
- ✓ This would be a good place to use irony. What can you change to add irony to add humor to this sentence?
- ✓ This sentence is written literally; change it to an analogy to convey your idea.
- ✓ Write this sentence using denotation and then using a connotation. Which would be better than the current sentence? What mood are you trying to convey in your writing?

Academic Vocabulary Spanish Cognates

•	denotation	denotacion
•	connotation	connotación
•	irony	ironía
•	analogy	analogía
•	convey/transmit	transmitir
•	literally	literalmente
•	metaphor	metáfora
•	simile	símil
•	personification	personificación
•	pun	

figurative language

Anchor Standard

Demonstrate understanding of figurative language, word relationships, and nuances in word meanings.

L.8.5

Demonstrate understanding of figurative language, word relationships, and nuances in word meanings.

- **a.** Interpret figures of speech (e.g., verbal irony, puns) in context.
- **b.** Use the relationship between particular words to better understand each of the words.
- **c.** Distinguish among the connotations (associations) of words with similar denotations (definitions) (e.g., bullheaded, willful, firm, persistent, resolute.)

Essential Skills and Concepts:

- □ Understand figurative language (simile, metaphor personification, pun, irony)
- ☐ Understand the use of analogies (synonyms, antonyms, cause/effect, part/whole, item/category, item/use/item/place)
- □ Understand denotation and connotations

Question Stems and Prompts:

- ✓ Can you change this sentence and use a metaphor or a simile to help create image?
- ✓ This would be a good place to use irony. What can you change to add irony to add humor to this sentence?
- ✓ This sentence is written literally; change it to an analogy to convey your idea.
- ✓ Write this sentence using denotation and then using a connotation. Which would be better than the current sentence? What mood are you trying to convey in your writing?

Academic Vocabulary Spanish Cognates

•	denotation	denotación
•	connotation	connotación
•	irony	ironía
•	analogy	analogía
•	convey/transmit	transmitir
•	literally	literalmente
•	metaphor	metáfora
•	simile	símil
•	personification	personificación

nun


• figurative language lenguaje figuardo





lenguaje figuardo





Acquire and use accurately a range of general academic and domain-specific words and phrases sufficient for reading, writing, speaking, and listening at the college and career readiness level; demonstrate independence in gathering vocabulary knowledge when considering a word or phrase important to comprehension or expression.

L.8.6

Acquire and use accurately grade-appropriate general academic and domain-specific words and phrases; gather vocabulary knowledge when considering a word or phrase important to comprehension or expression.

Essential Skills and Concepts:

- ☐ Understand academic words (i.e. analyze, contrast, predict, and confirm)
- ☐ Understand domain-specific words (i.e. Science cell, gene, and gravity; Social Studies alliance, legislature, and commerce.)
- □ Understand grade-appropriate vocabulary

Question Stems and Prompts:

- Look at this sentence. What word should be replaced to convey a domain-specific word instead of a general word?
- ✓ What words should you replace in this text to show academic understanding of your topic? Why is this important?
- ✓ What will you look for if you want to improve your domain- specific vocabulary in science?

Academic Vocabulary Spanish Cognates

- domain-specific word
- academic word
- convey/transmit transmitir

Anchor Standard

Acquire and use accurately a range of general academic and domain-specific words and phrases sufficient for reading, writing, speaking, and listening at the college and career readiness level; demonstrate independence in gathering vocabulary knowledge when considering a word or phrase important to comprehension or expression.

L.8.6

Acquire and use accurately grade-appropriate general academic and domain-specific words and phrases; gather vocabulary knowledge when considering a word or phrase important to comprehension or expression.

Essential Skills and Concepts:

- ☐ Understand academic words (i.e. analyze, contrast, predict, and confirm)
- ☐ Understand domain-specific words (i.e. Science cell, gene, and gravity; Social Studies alliance, legislature, and commerce.)
- □ Understand grade-appropriate vocabulary

Question Stems and Prompts:

- ✓ Look at this sentence. What word should be replaced to convey a domain-specific word instead of a general word?
- ✓ What words should you replace in this text to show academic understanding of your topic? Why is this important?
- ✓ What will you look for if you want to improve your domain- specific vocabulary in science?

Academic Vocabulary Spanish Cognates

- domain-specific word
- academic word
- convey/transmit transmitir







